

Energy Efficient Electric Heating, Hand Dryers & Ventilation

## **Catalogue Index**

### We are ATC

Our Story	
Timeline	
Sustainability	
Our Vision	6
The ATC Experience	
ATC Academy	8

## **Energy Efficient**

Hand Dryers	12
Which Hand Dryer to Use	
FAQs	15
Tiger ECO High Speed Hand Dryer	16
Cheetah High Speed Hand Dryer	18
Puma High Speed Hand Dryer	20
Cub High Speed Hand Dryer	22
Panther ECO High Speed Hand Dryer	
Premium Blade High Speed Hand Dryer	26
ECO Tap Washroom Range	28
Dahlia Soap & Sanitiser Dispenser	30
Choose Hygiene. Choose HEPA.	32
Cost Savings	33
C02 Impact on the Environment	36

#### Thermal Electric Badiators

Thermal Electric Radiator Technology	40
Key Features of ATC Thermal Electric	
Radiators	44
ATC Smart Technology	45
Sizing Guide	46
The Smart RF Family	48
Sun Ray RF Thermal Electric Radiators	56
iLifestyle Thermal Electric Radiators	60
Merida RF Digital Panel Radiators	66
Neptune Low Level Radiators	68
Almeria ECO Digital Panel Heaters	70
Thermal Radiator Features	

### **Electric Heating Range** 74

What is Radiant Heating?	76
Underfloor Heating	78
HeatStat Digital Thermostat	80
Nexum RF Digital Thermostat	82
Pacific Towel Radiators	84
Bavaro Downflow Heater	90
Mirror Defog Heaters	92
Bathroom Range	94
Welcome Overdoor Heater	96
Radiant Ceiling Heaters	98
Hot Top Radiant Heater	102

#### Outdoor Heating Range

Alfresco	106
Riviera	108
Sienna	110
Optional Mounting Brackets	
Bluetooth Heating Controller	
Heating Areas	116
Cost Savings	118

104

Domestic Ventilation	122
Punto Standard Fans	
Punto EVO Fans	126
Punto Filo Fans	128
Punto Ghost Fans	129
Record M10/4T Fan	130

<b>Domestic Centrifugal</b>	
lentilation	

Quadro Fan Range	134
Ariett Fan Range	138
Angol & Axial K Fans	139

1~	Z_ ∖
	R (
1.4	57

Commercial Ventilation 140

Vario Window / Wall Fans	142
Lineo Fans Range	144
CA In Line Fans Range	148
Nordik Ceiling Sweep Fan	150
Gordon Wall Mounted Oscillating Fan	150
Controllers & Environmental Sensors	151

Industrial Ventilation	152
Vorticel A-E Range	153
Table of Air Changes by Room Type	156
Easi Vent Ducting	157
Ducting & Accessories Rectangular	158
Ducting & Accessories Round	160
Ducting & Accessories Flexible	161
Wall Grilles	162
Ducting Accessories	163

## Water Heaters & Boilers

a Duilers	164
Pacific Water Heaters	166
Installation Information	170
Why Use Unvented Water Heaters	
Instantaneous Water Heater	
Presto ECO Boil	

### Heating Design Service

#### **Extras**

Spare Parts	183
Find your Local Sales Rep	182
Brochure Range	180

### **Our Story**

ATC was established in 1991, and since then we have evolved into a solution-oriented company, designing, developing, producing and distributing Energy Efficient products in response to market needs.

We are focused on customer service and support and we strive to ensure a high level of dialogue-based cooperation with our customers.

#### Quality

Quality, safety and design are the key elements of ATC products. It is the core of our business and it ensures our customers' confidence in our products too.

#### **Our Products**

We are very proud that our products are being used in many different types of applications. We started in Ireland but in recent years our products can also be found in the United Kingdom and mainland Europe. We look forward to continuing our expansion into existing and new markets.

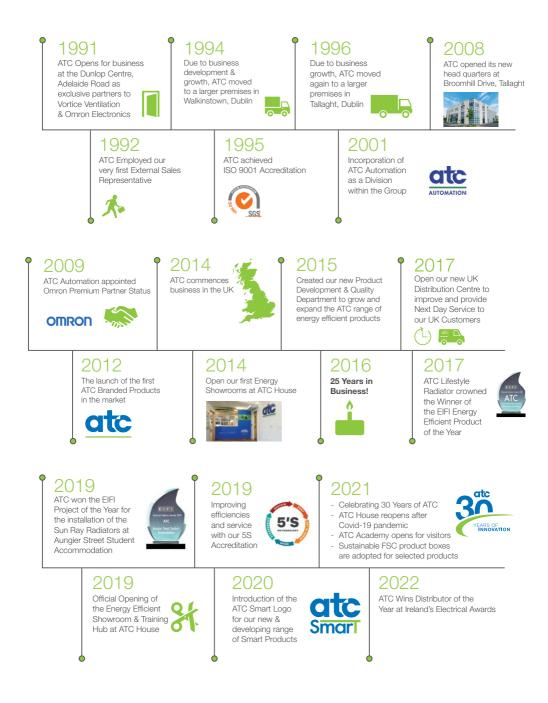
#### Innovation

Since 1991 there have been many advancements and changes in product development and technologies. There also have been many changes in the way people carry out and transact their business.

We have embraced and taken on many of these new technologies. However, our strength lies in our know-how and company structure, which allows us to respond quickly and flexibly to both specific and generalised customer requests.

### **Quality Makes the Difference**





### **ATC & Sustainability**

#### **Recyclable Packaging**

We have recently adopted new FSC Certified cardboard packaging for selected products, The Forest Stewardship Council (FSC) is committed to protecting forests for future generations and helping to combat climate change.

Bleaches and pigments have been eliminated from this packaging reducing chemical waste which is a harmful pollutant.



#### **100% Recycled Aluminium**

All of the aluminium used in the manufacturing process is 100% recycled aluminium, contributing to a circular economy and minimising the exhaustion of natural sources. Just 5% of energy is used through the production of recycled aluminium.



#### WEEE

Our electrical products are recyclable through WEEE – Waste Electrical and Electronic Equipment recycling, which allows valuable resources including plastics, metals and glass to be recovered for further use in manufacturing and ensures hazardous waste is disposed of safely, helping to protect our environment.

$\mathbf{i}$	<u> </u>	
	$\mathbf{X}$	

#### ROHS

All of our products are RoHS compliant, in conjunction with the EU's RoHS Directive for restricting the use of hazardous substances in electrical equipment to protect the environment and public health.





## **Our Vision**

Our strategic vision is to create and sustain **positive long term relationships** with our customers by helpful, **effective response** to their ongoing requirements by providing the most up-to-date and **innovative products** and support in a constantly changing environment and market.





Our Core Values of **Quality, Service,** and **Customer Care** are primary to our day-to-day activities

# Book a visit to the ATC Academy and Energy Showroom



Your team will avail of professional development & product training delivered by our team of Technical Specialists.





### Contact marketing@atc.ie to arrange your visit



## Your Heating Partner





## Wi-Fi Heaters Outdoor Heaters Bathroom Range

Digital Heaters Commercial Heaters Thermostats and Controllers



# Next Day Delivery Across Ireland\*



### 353 (1) 467 8301 | sales@atc.ie | @atc.ie

\*For orders placed by 2.30pm

# -

## Energy Efficient Hand Dryers

Which Hand Dryer to Use	14
Frequently Asked Questions	15
Tiger ECO High Speed Hand Dryer	16
Cheetah High Speed Hand Dryer	18
Puma High Speed Hand Dryer	20
Cub High Speed Hand Dryer	22
Panther ECO High Speed Hand Dryer	24
Premium Blade High Speed Hand Dryer	26
ECO Tap Washroom Range	28
Dahlia Soap & Sanitiser Dispenser	30
Choose Hygiene. Choose HEPA.	32
Cost Savings	33
$CO_2$ Impact on the Environment	36

# Did you Know? 1 ton of paper towels is the equivalent of **17 trees**

Dry your Hands the Eco-Friendly Way



## Which Hand Dryer to use?

We provide the most comprehensive range of Energy Efficient Hand Dryers on the market



#### **ECO Tap** Washroom Range

Experience Unique





### **Frequently Asked Questions**

What's the difference between the High Speed Cub and the Tiger Eco Hand Dryers?




High Speed CubTiger ECO15 second drying timeImage: Colored CubImage: Colored CubLED countdown indicatorImage: Colored CubImage: Colored CubLow running costsImage: Colored CubImage: Colored CubAvailable in various finishesImage: Colored CubImage: Colored CubSuited to areas of low trafficImage: Colored CubImage: Colored CubSuited to areas of medium<br/>to high trafficImage: Colored CubImage: Colored CubSwitchable heating element on/offImage: Colored CubImage: Colored CubCompact high speed hand dryerImage: Colored CubImage: Colored CubOptional HEPA filter availableImage: Colored CubImage: Colored CubLong life brush motorImage: Colored CubImage: Colored Cub

## ATC **Tiger ECO** High Speed Hand Dryer

ate

Ultra modern design



- 15 second drying time
- Low running costs
- Suitable for areas of medium to high traffic
- Switchable heating output
- HEPA filter (Optional)
- LED Countdown Indicator
- Available in brushed stainless steel or white
- Long life brush motor

Sleek high speed hand dryer perfect for areas of medium to high footfall. The optional HEPA filter captures 99.9% of bacteria for effective and efficient hand drying.



#### Description

Product Code     Z-3145M       Finish     Stainless Steel       Warranty     2 Years       Activation     Automatic       Cover Material     Stainless Steel       Electrical Specifications     Voltage       Frequency (Hz)     Frequency (Hz)       Motor Type     Power Output       Motor Power     Voltage	Z-3145W White 2 Years Automatic Painted Steel 220/240V 50Hz Brushed Motor
Warranty     2 Years       Activation     Automatic       Cover Material     Stainless Steel       Electrical Specifications     Voltage       Frequency (Hz)     Motor Type       Power Output     Voltage	2 Years Automatic Painted Steel 220/240V 50Hz
Activation Automatic Cover Material Stainless Steel Electrical Specifications Voltage Frequency (Hz) Motor Type Power Output	Automatic Painted Steel 220/240V 50Hz
Cover Material Stainless Steel  Electrical Specifications  Voltage  Frequency (Hz)  Motor Type  Power Output	Painted Steel 220/240V 50Hz
Electrical Specifications Voltage Frequency (Hz) Motor Type Power Output	220/240V 50Hz
Voltage Frequency (Hz) Motor Type Power Output	50Hz
Frequency (Hz) Motor Type Power Output	50Hz
Motor Type Power Output	
Power Output	Brushed Motor
	DIUSHEU MOLOI
Motor Power	1400 Watts
	650 Watts
Heating Power	750 Watts/off
Amps	5.5A
Sensor Adjustable	Fixed
Drying Time	15 seconds
Air Speed	70m/s
Air Volume	122.4m³/h
Filter	Filter Included
Optional HEPA Filter removes 99.9% of particles down to 0.3µm	
Noise Level	70dB(A) @1m
Approvals	LK CE 🖉
Safety Features	
Motor Thermal Protection	100°C
Heater Thermal Protection	100°C
Time Protection	45 seconds
Cover Screws	Vandal Resistant
	IP13
Protection	IP 13
Protection Dimensions and Weight	1113
Dimensions and Weight	312mm
Dimensions and Weight Width	
	312mm
Safety Features Motor Thermal Protection Heater Thermal Protection Time Protection Cover Screws	100°C 45 seconds Vandal Resistant
	IP 13
Dimensions and Weight	
Dimensions and Weight Width Height	312mm 302mm
Dimensions and Weight Width Height	312mm 302mm



WARRANTY



**Dries Hands in** 

15 Seconds

**RETURN TO INDEX** 

**Optional HEPA Filter** 

Saving Energy

Reducing the

## ATC **Cheetah** High Speed Hand Dryer

Elegant, hygienic and cost effective



#### **Key Features Include:**

- 15 second drying time
- Low running costs
- Suitable for areas of medium traffic
- Available in brushed stainless steel, black or white



A durable high speed hand dryer, perfect for areas of medium level footfall, such as service stations or convenience stores.

#### Description

Product CodeZ-2281MZ-2281WZ-2281BFinishStainless SteelWhiteBlackWarranty2 Year2 Year2 YearActivationAutomaticAutomaticAutomaticCover MaterialStainless SteelPainted SteelPainted SteelElectrical SpecificationsVoltage220/240VFrequency (Hz)50 / 60HzMotor TypePower Output1550 WattsMotor TypePower Output1550 WattsMotor PowerHeating Power900 WattsAmpsSensorFixedDrying TimeI's Speed65 m/sAirAir Speed65 m/sAirAir Volume133m3/hFilter IncludedNoise Level75dB (at 1m)ApprovalsUt CSafety FeaturesMotor Thermal ProtectionTurns unit off at 135°CHeater Thermal ProtectionTurns unit off at 135°CHeater Thermal ProtectionIPX1Size and Weight4.5kgVicith295mmHeight320mmDepth170mmWeight4.5kg	Description					
Warranty2 Year2 Year2 YearActivationAutomaticAutomaticAutomaticCover MaterialStainless SteelPainted SteelPainted SteelElectrical SpecificationsS0 / 60HzMotor TypeBrush TypeVoltage220/240V50 / 60HzMotor TypePower Output1550 WattsMotor TypeBrush TypePower Output1550 WattsMotor Power660 WattsHeating Power900 WattsAmps6.AmpsSensorFixedDrying Time15 secondsAir Speed65 m/sAirAir VolumeFilterFilter IncludedNoise Level76dB (at 1m)ApprovalsĽK C€Safety FeaturesMotor Thermal ProtectionTurns unit off at 135°CHeater Thermal ProtectionTurns unit off at 142°CTime Protection45s Auto Shut OffCover ScrewsVandal ResistantProtection170mmWeight320mmUp the filter170mmVeight4.5kg	Product Code	Z-228	1M	Z-2281W		Z-2281B
ActivationAutomaticAutomaticAutomaticCover MaterialStainless SteelPainted SteelPainted SteelElectrical Specifications220/240VFrequency (Hz)50 / 60HzMotor TypeBrush TypePower Output1550 WattsMotor Power650 WattsHeating Power900 WattsAmps6.6AmpsSensorFixedDrying Time15 secondsAir Speed65 m/sAir Volume133m3/hFilterFilter IncludedNoise Level75dB (at 1m)ApprovalsLift CCSafety FeaturesVandal ResistantProtectionTurns unit off at 135°CHeater Thermal ProtectionTurns unit off at 132°CTime Protection45s Auto Shut OffCover ScrewsVandal ResistantProtection295mmHeight320mmDepth170mmWeight4.5kg	Finish	Stainle	ss Steel	White		Black
Cover Material       Stainless Steel       Painted Steel       Painted Steel         Electrical Specifications       220/240V         Frequency (Hz)       50 / 60Hz         Motor Type       Brush Type         Power Output       1550 Watts         Motor Power       650 Watts         Heating Power       900 Watts         Amps       6.6Amps         Sensor       Fixed         Drying Time       15 seconds         Air Speed       65 m/s         Air Volume       133m3/h         Filter       Filter Included         Noise Level       75dB (at 1m)         Approvals <b>L'É C C</b> Safety Features       Vandal Resistant         Motor Thermal Protection       Turns unit off at 135°C         Heater Thermal Protection       Yandal Resistant         Protection       45s Auto Shut Off         Cover Screws       Vandal Resistant         Protection       170mm         Height       320mm         Depth       170mm         Weight       4.5kg	Warranty	2 Year		2 Year		2 Year
Electrical Specifications         Voltage       220/240V         Frequency (Hz)       50 / 60Hz         Motor Type       Brush Type         Power Output       1550 Watts         Motor Power       650 Watts         Heating Power       900 Watts         Amps       6.6Amps         Sensor       Fixed         Drying Time       15 seconds         Air Speed       65 m/s         Air Volume       133m3/h         Filter       Filter Included         Noise Level       75dB (at 1m)         Approvals       LS         Safety Features       Vandal Resistant         Motor Thermal Protection       Turns unit off at 135°C         Heater Thermal Protection       45s Auto Shut Off         Cover Screws       Vandal Resistant         Protection       295mm         Height       320mm         Depth       170mm         Weight       4.5kg	Activation	Autom	atic	Automatic		Automatic
Voltage220/240VFrequency (Hz)50 / 60HzMotor TypeBrush TypePower Output1550 WattsMotor Power650 WattsHeating Power900 WattsAmps6.6AmpsSensorFixedDrying Time15 secondsAir Speed65 m/sAir Volume133m3/hFilterFilter IncludedNoise Level75dB (at 1m)ApprovalsĽК СЄSafety FeaturesVandal ResistantMotor Thermal ProtectionTurns unit off at 135°CHeater Thermal ProtectionTurns unit off at 142°CTime ProtectionVandal ResistantProtectionIPX1Size and Weight295mmHeight320mmDepth170mmWidth295mmHeight320mmDepth170mm	Cover Material	Stainle	ss Steel	Painted Ste	el	Painted Steel
Frequency (Hz)50 / 60HzMotor TypeBrush TypePower Output1550 WattsMotor Power650 WattsHeating Power900 WattsAmps6.6AmpsSensorFixedDrying Time15 secondsAir Speed65 m/sAir Volume133m3/hFilterFilter IncludedNoise Level75dB (at 1m)ApprovalsĽK CESafety FeaturesVandal ResistantMotor Thermal ProtectionTurns unit off at 135°CTime Protection45s Auto Shut OffCover ScrewsVandal ResistantProtectionIPX1Size and Weight320mmWidth295mmHeight320mmDepth170mmWeight4.5kg	Electrical Spe	cifications				
Motor Type       Brush Type         Power Output       1550 Watts         Motor Power       650 Watts         Heating Power       900 Watts         Amps       6.6Amps         Sensor       Fixed         Drying Time       15 seconds         Air Speed       65 m/s         Air Volume       133m3/h         Filter       Filter Included         Noise Level       75dB (at 1m)         Approvals       どК €€         Safety Features       Stato Shut Off         Motor Thermal Protection       Turns unit off at 135°C         Heater Thermal Protection       Turns unit off at 142°C         Yandal Resistant       Protection         Protection       IPX1         Size and Weight       320mm         Width       295mm         Height       320mm         Depth       170mm         Weight       4.5kg	Voltage				220/240V	
Power Output1550 WattsMotor Power650 WattsHeating Power900 WattsAmps6.6AmpsSensorFixedDrying Time15 secondsAir Speed65 m/sAir Volume133m3/hFilterFilter IncludedNoise Level75dB (at 1m)ApprovalsĽК €€Safety FeaturesUruns unit off at 135°CHeater Thermal ProtectionTurns unit off at 142°CTime ProtectionTurns unit off at 142°CProtectionYandal ResistantProtectionIPX1Size and Weight295mmHeight320mmDepth170mmWidth4.5kg	Frequency (Hz)				50 / 60Hz	
Motor Power       650 Watts         Heating Power       900 Watts         Amps       6.6Amps         Sensor       Fixed         Drying Time       15 seconds         Air Speed       65 m/s         Air Volume       133m3/h         Filter       Filter Included         Noise Level       75dB (at 1m)         Approvals       上午 CE         Safety Features       Safety Features         Motor Thermal Protection       Turns unit off at 135°C         Heater Thermal Protection       Turns unit off at 142°C         Time Protection       45s Auto Shut Off         Cover Screws       Vandal Resistant         Protection       IPX1         Size and Weight       320mm         Height       320mm         Depth       170mm         Width       4.5kg	Motor Type				Brush Type	
Heating Power900 WattsAmps6.6AmpsSensorFixedDrying Time15 secondsAir Speed65 m/sAir Volume133m3/hFilterFilter IncludedNoise Level75dB (at 1m)ApprovalsĽК С€Safety FeaturesTurns unit off at 135°CMotor Thermal ProtectionTurns unit off at 135°CHeater Thermal ProtectionTurns unit off at 135°CTime ProtectionVandal ResistantProtectionIPX1Size and Weight295mmHeight320mmDepth170mmWeight4.5kg	Power Output				1550 Watts	
Amps6.6AmpsSensorFixedDrying Time15 secondsAir Speed65 m/sAir Volume133m3/hFilterFilter IncludedNoise Level75dB (at 1m)ApprovalsLK CCSafety FeaturesTurns unit off at 135°CMotor Thermal ProtectionTurns unit off at 135°CHeater Thermal ProtectionTurns unit off at 135°CTime ProtectionVandal ResistantProtectionIPX1Size and Weight295mmHeight320mmDepth170mmWeight4.5kg	Motor Power				650 Watts	
SensorFixedDrying Time15 secondsAir Speed65 m/sAir Volume133m3/hFilter75dB (at 1m)ApprovalsLK CCSafety FeaturesSafety FeaturesMotor Thermal ProtectionTurns unit off at 135°CHeater Thermal ProtectionTurns unit off at 142°CTime Protection45s Auto Shut OffCover ScrewsVandal ResistantProtectionIPX1Size and Weight320mmHeight320mmDepth170mmWidth4.5kg	Heating Power				900 Watts	
Drying Time       15 seconds         Air Speed       65 m/s         Air Volume       133m3/h         Filter       Filter Included         Noise Level       75dB (at 1m)         Approvals       ĽK CC         Safety Features       Safety Features         Motor Thermal Protection       Turns unit off at 135°C         Heater Thermal Protection       Turns unit off at 142°C         Time Protection       45s Auto Shut Off         Cover Screws       Vandal Resistant         Protection       IPX1         Size and Weight       320mm         Width       295mm         Height       320mm         Depth       170mm         Width       4.5kg	Amps				6.6Amps	
Air Speed       65 m/s         Air Volume       133m3/h         Filter       Filter Included         Noise Level       75dB (at 1m)         Approvals       ĽK CC         Safety Features       Umms unit off at 135°C         Motor Thermal Protection       Turns unit off at 142°C         Heater Thermal Protection       Turns unit off at 142°C         Time Protection       45s Auto Shut Off         Cover Screws       Vandal Resistant         Protection       IPX1         Size and Weight       295mm         Width       295mm         Height       320mm         Depth       170mm         Wight       4.5kg	Sensor				Fixed	
Air Volume       133m3/h         Filter       Filter Included         Noise Level       75dB (at 1m)         Approvals	Drying Time				15 seconds	;
Filter     Filter Included       Noise Level     75dB (at 1m)       Approvals     LK CC       Safety Features     Turns unit off at 135°C       Motor Thermal Protection     Turns unit off at 135°C       Heater Thermal Protection     Turns unit off at 142°C       Time Protection     45s Auto Shut Off       Cover Screws     Vandal Resistant       Protection     IPX1       Size and Weight     295mm       Width     295mm       Height     320mm       Depth     170mm       Wight     4.5kg	Air Speed				65 m/s	
Noise Level       75dB (at 1m)         Approvals       LK CC         Safety Features       Turns unit off at 135°C         Motor Thermal Protection       Turns unit off at 142°C         Heater Thermal Protection       Turns unit off at 142°C         Time Protection       45s Auto Shut Off         Cover Screws       Vandal Resistant         Protection       IPX1         Size and Weight       295mm         Width       295mm         Depth       170mm         Weight       4.5kg	Air Volume				133m3/h	
Approvals       Life CC         Safety Features       Turns unit off at 135°C         Motor Thermal Protection       Turns unit off at 135°C         Heater Thermal Protection       Turns unit off at 142°C         Time Protection       45s Auto Shut Off         Cover Screws       Vandal Resistant         Protection       IPX1         Size and Weight       295mm         Width       295mm         Height       320mm         Depth       170mm         Weight       4.5kg	Filter				Filter Includ	ed
Safety Features         Motor Thermal Protection       Turns unit off at 135°C         Heater Thermal Protection       Turns unit off at 142°C         Time Protection       45s Auto Shut Off         Cover Screws       Vandal Resistant         Protection       IPX1         Size and Weight       295mm         Width       295mm         Height       320mm         Depth       170mm         Weight       4.5kg	Noise Level				75dB (at 1n	n)
Motor Thermal Protection     Turns unit off at 135°C       Heater Thermal Protection     Turns unit off at 142°C       Time Protection     45s Auto Shut Off       Cover Screws     Vandal Resistant       Protection     IPX1       Size and Weight     295mm       Height     320mm       Depth     170mm       Weight     4.5kg	Approvals				ĽÅ <b>€€</b>	
Heater Thermal Protection       Turns unit off at 142°C         Time Protection       45s Auto Shut Off         Cover Screws       Vandal Resistant         Protection       IPX1         Size and Weight       295mm         Width       295mm         Height       320mm         Depth       170mm         Weight       4.5kg	Safety Feature	s				
Time Protection 45s Auto Shut Off Cover Screws Vandal Resistant Protection IPX1 Size and Weight 295mm Height 320mm Depth 170mm Weight 4.5kg	Motor Thermal I	Protection			Turns unit c	off at 135°C
Cover Screws     Vandal Resistant       Protection     IPX1       Size and Weight     295mm       Width     295mm       Height     320mm       Depth     170mm       Weight     4.5kg	Heater Thermal	Protection			Turns unit c	off at 142°C
Protection IPX1 Size and Weight Width 295mm Height 320mm Depth 170mm Weight 4.5kg	Time Protection				45s Auto Sl	hut Off
Size and Weight Width 295mm Height 320mm Depth 170mm Weight 4.5kg	Cover Screws				Vandal Res	istant
Width 295mm Height 320mm Depth 170mm Weight 4.5kg	Protection				IPX1	
Height 320mm Depth 170mm Weight 4.5kg	Size and Weig	ht				
Depth 170mm Weight 4.5kg	Width				295mm	
Weight 4.5kg	Height				320mm	
	Depth				170mm	
	Weight				4.5kg	
	$\odot$	***				
	rQ+#=			周光間	E C C C C C C C C C C C C C C C C C C C	<b>a</b>
Commercial Hospitality Sports & Leisure Healthcare Education	IT E					
	Commercial	Hospitality	Sports & Leisure	Healthcare	Educatio	n
	U	75kg			5	
			Saving E	nergy	$\sim$	

**RETURN TO INDEX** 

YEAR

WARRANTY

Reducing the

**Carbon Footprint** 

Annual CO.

Emissions

**Dries Hands in** 

15 Seconds

## ATC **Puma** High Speed Hand Dryer

Contraction and the

#### Low energy, compact design



#### Key Features Include:

- 12–15 second drying time
- Low running costs
- Suitable for areas of low traffic
- Switchable heating output
- Anti-Bacterial UV Sterilisation
- Durable Stainless Steel
- Compact design



A sleek and compact high speed hand dryer ideal for single use washrooms in areas of low footfall.

Description	
Product Code	Z-2000M
Cover Material	Stainless Steel
Finish	Matt Stainless Steel
Warranty	2 Years
Activation	Automatic
Electrical Specifications	
Voltage	220/240V
Frequency (Hz)	50 / 60Hz
Brush Motor	25000 rpm
Power Output	1300 Watts
Motor Power	600 Watts
Heating Power (adjustable)	700 W / Off
Amps	6.6Amps
Sensor	250mm Fixed
Drying Time	15 seconds
Air Speed	65 m/s
Noise Level	70db at 1m
Approvals	比K CE 🖉 🔁
Safety Features	
Notor Thermal Protection	Turns unit off at 100°C
Heater Thermal Protection	Turns unit off at 100°C
Time Protection	45s Auto Shut Off
Cover Screws	Vandal Resistant
Protection	IP13
Size and Weight	
Width	250mm
Height	175mm
Depth	152mm
Weight	3.0kg



Uries Hands in 15 Seconds



30/65kg

Annual CO,

Emissions

Saving Energy Reducing the Carbon Footprint



## ATC High Speed Cub Hand Dryer

Low energy, unique design



#### **Key Features Include:**

- 15 second drying time
- Low running costs
- Suitable for areas of low traffic
- Switchable heating output
- LED countdown indicator
- Available in brushed stainless steel /matt black / white

Compact Design



Unique and sleek in design, this compact high speed hand dryer is best placed in areas of low footfall. The perfect fit across a range of industries.

#### Description

Product Code	Z-2651M	Z-2651BL	Z-2651WH
Cover Material	Stainless Steel	Stainless Steel	Stainless Steel
Finish	Brushed	Matt Black Painted	White Painted
Warranty	1 Year	1 Year	1 Year
Activation	Automatic	Automatic	Automatic
Electrical Specification	ons		
Voltage		220/240V	
Frequency (Hz)		50 / 60Hz	
Motor Type		Brush Type	
Power Output		1300 Watts	
Motor Power		600 Watts	
Heating Power		700W / Off	
Amps		5.2 Amps	
Sensor		0-250mm	
Drying Time		15 seconds	
Air Speed		65 m/s	
Noise Level		72dB at 1m	
Approvals		LK CE 🖉 🔁	
Safety Features			
Motor Thermal Protection	on	Turns unit off at 100	0°C
Heater Thermal Protect	ion	Turns unit off at 100	)°C
Time Protection		45s Auto Shut Off	
Cover Screws		Vandal Resistant	
Protection		IPX1	
Size and Weight			
Width		153mm	
Height		280mm	
Depth		162mm	
Weight		3.2kg	











Healthcare

Education



Annual CO,

Emissions



Saving Energy Reducing the Carbon Footprint



YEAR

# ATC **Panther ECO** High Speed Hand Dryer

#### The preferred choice for high usage wash rooms

atc



- 12-15 second drying time
- Low running costs
- Suitable for high traffic areas
- Switchable heat / speed setting
- Long life brush motor
- HEPA Filter (Optional)
- Vandal resistant
- Available in brushed stainless steel



With a 5 year warranty, this durable high speed hand dryer is effective – perfect for high traffic areas such as shopping centres, fast food restaurants or sports stadia. The optional HEPA filter captures 99.9% of bacteria.

#### Description

Product Code	PANZA06
Cover Material	Stainless Steel
Finish	Matt Stainless Steel
Warranty	5 Years
Activation	Automatic
Electrical Specifications	
Voltage	220–240Vac
Frequency (Hz)	50 / 60Hz
Brush Motor with Dual Ball Bearings	12000-18000RPM
	(adjustable)
Power Output (adjustable)	1400 Watts
Motor Power (adjustable)	350W / 700 Watts
Heating Power (adjustable)	350W / 700 Watts
Sensor Range (automatically adjustable)	100–230mm
Drying Time	12–15 Seconds
Air Flow m/s	74-87m/s
Filter	Complete with filter
Noise Level	Maximum: 78dB at 1m
Approvals	LK CE AG
Safety Features	
Motor Thermal Protection	Auto Resetting turns off at 135°C

Heater Thermal Protection	Auto Resetting turns off at 85°C
Time Protection	60s Auto Shut Off
Cover Screws	Vandal Resistant
Protection	IPX1

#### Size and Weight

Width	205mm
Height	287mm
Depth	180mm
Weight	5.8kg









Healthcare



Commercial

Hospitality SI

Sports & Leisure

Education





Reducing the YEAR Carbon Footprint WARRANTY

## ATC **Premium Blade** High Speed Hand Dryer

Elegant, hygienic and cost effective

#### **Key Features Include:**

- 10-15 second drying time
- Low running costs
- Suitable for areas of medium traffic
- Replaceable HEPA filter
- Anti-Bacterial UV Sterilisation
- Available in silver
- Long life brushless motor





Reach new hand drying heights with the leading ATC hand dryer long life, sleek silver design with built-in anti-bacterial UV sterilisation and HEPA filter.

Product Code Finish Warranty	)			
				Premblade15
Warrantv				Silver
				3 Years
Activation				Automatic
Electrical Sp	ecifications			
Voltage				220V - 240V
Frequency (Hz	<u>z)</u>			50 / 60Hz
Motor Type				Brushless Long life
Power Output	: (W)			2000 Watts
Motor Power	(VV)			700 Watts
Heating Powe	er (VV)			1300 Watts
Amps (A)				8.5 Amps
Sensor Adjust	able			Fixed
Drying Time				10 – 15 seconds
Air Speed				90 – 95 m/s
Noise Level				70dB (at 1m)
Filter				Replaceable HEPA Filter
Approvals				LK CE 🖉
Safety Featu	res			
Motor Therma	al Protection			Turns unit off @ 95°C
Heater Therm	al Protection			Turns unit off @ 100°C
Time Protectio	on			25s
Cover Screws	;			Vandal Resistant
Protection				IP24
Dimensions	and Weight			
Width				300mm
Height				700mm
Depth				215mm
Weight				9.5kg
<b>(</b> -)	***			
			d 22 bu	$\widehat{\mathbf{O}}$
R#			델쥬텕	
コイモ				<u> </u>
Commercial	Hospitality	Sports & Leisure	Healthcare	Education

Annual CO, Emissions

Reducing the Carbon Footprint



## ATC ECO Tap

#### Washroom Range

#### Wash & Dry your hands in 40 seconds!

#### Key Features Include:

- Taps installed in situ within sink, or above
- Hygienic, no-touch automatic operation
- Simple to use
- Energy saving, temperature control hand dryer
- Quiet operation
- Concealed mechanisms for easy maintenance



With a sleek, modern design the ECO Tap is designed to complement high traffic bathrooms as a complete set of soap dispenser, auto tap, and high speed hand dryer.

#### **Product Codes:**

#### Wall Mounted

ATC-ECOTAP-W ATC-ECOTAP-W-FAUCET ATC-ECOTAP-W-SOAP

#### Description

Electrical Specifications Hand Dryer	Wall / Sink
Activation	Automatic
Finish	Brushed
Cover Material	304 Stainless steel

#### 220 - 240Vac Voltage Frequency (Hz) 50-60Hz Motor speed 22000-29000RPM Power Output 840-1000W Motor Power 500W Heating Power (off/min/max) 0/340-500W 130mm ± 20mm (Auto Adjust) Sensor Range 12-15 Second Drying Time

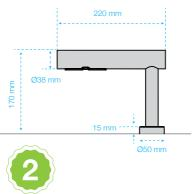
#### Approvals

#### **Safety Features**

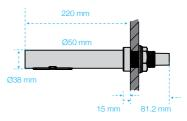
Motor Thermal Protection	102°C Auto Resetting
Heater Thermal Protection	139°C Auto Resetting
Time Protection	60s Auto shut off
Cover	304 Stainless steel
Protection	I.P. 35
Dimensions	

#### Sink mounted

YEAR WARRANTY



#### Wall mounted



K CE ♥ WEEF

# ATC **Dahlia** Soap & Sanitiser Dispenser



#### Key Features Include:

- Automatic, no-touch operation
- Hygienic, prevents spread of harmful bacteria
- Battery Powered 6x AAA batteries
- LED Low Battery Indicator
- Wall Mounted install in minutes
- Adjustable Floor Stand (optional)
- Adjustable Heights on portable stand 895mm-1700mm



The Dahlia Soap & Sanitiser Dispenser can be used either to dispense soap or sanitiser in a range of settings, such as commercial, hospitality, education, sports & leisure and healthcare.

#### **Description**

Product Code:	HANDSU
Box Quantity:	12 Pieces
Finish:	Brushed Stainless Steel
Activation:	Automatic
Floor Stand:	HS-FLOOR-STAND
Adjustable:	895mm – 1700mm

#### **Adjustable Floor Stand – Optional**

- Free Standing Station
- Battery Powered
- Sturdy yet Portable
- Adjustable Heights
- For use with Dahlia Soap & Sanitiser Dispenser
- Sold in pack of 2 units





Infrared Detection

Filling Dispenser



Commercial









∩⊞



Residential

Education

## Choose Hygiene. Choose HEPA.

#### What is 'HEPA'?

HEPA stands for 'High Efficiency Particle Arrestor', which works to trap tiny particles (up to 0.3 micrometers in diameter) found in the air.

#### Why they're great

ATC HEPA filters capture 99.9% of harmful particles, giving you a seamless, hygienic hand drying experience.

#### Maintenance

You change your coffee filter regularly, right? The same applies to HEPA filters. Make sure to change your HEPA filter every 6 months – those particles add up, and over time reduce the effectiveness of the filter.

#### A closer look

ATC HEPA filters are composed of thin fibres of glass and carbonactivated material. The result is a thick, paperlike material arranged in pleats. Particles passing through the air are trapped within this material.

#### Did you know?

The Panther HEPA filter comes complete with an anti-bacteria layer, and stylish stainless steel outer casing for a sleek finish.

Simply slide in or out for install and removal!



#### ATC HEPA filter, Tiger ECO



ATC HEPA filter, Panther ECO



### **Cost Savings**

#### **Energy Cost Comparison**



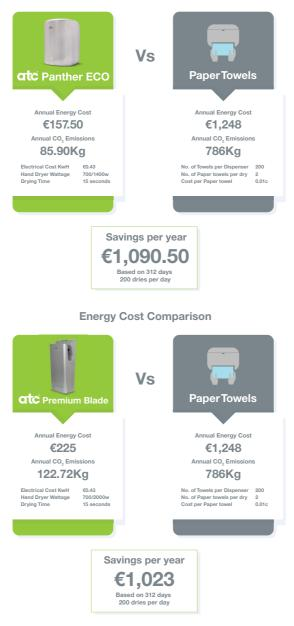
#### **Energy Cost Comparison**



Figures correct as of November 2022



#### **Energy Cost Comparison**



Figures correct as of November 2022

## CO<sub>2</sub> Impact on the Environment

Carbon Emissions, otherwise known as greenhouse gas emissions, are the main contributors to climate change and global warming.

The concerning increases in the burning of fossil fuels directly correlates to the increase of carbon dioxide levels in the atmosphere and in turn the rapid increase of global warming.

### **Fossil Fuel Combustion**

The largest source of carbon dioxide emissions is from the combustion of fossil fuels. This produces 87% of the human carbon dioxide emissions. Burning these fuels releases energy which is most commonly turned into electricity, heat or power for transportation. Some examples of where they are used are in industrial and commercial facilities such as Airports, Factories, Shopping Centre, Offices and smaller locations such as Gyms, Coffee Shops and Restaurants.

#### What Should Happen?

It is the responsibility of the Management in all commercial and industrial organisations to implement a plan to reduce their annual carbon emissions. 2030 CLIMATE ACTION TARGETS IRELAND Reduce greenhouse

gas emissions by 51% by 2030

## How can ATC Energy Efficient Hand Dryers Help?

ATC provide the widest and most complete range of Energy Efficient Hand Dryers on the market.

When you visit a wash room you want to dry your hands quickly and hygienically.

We provide all the options; from high usage locations such as Airports, Shopping Centres and Sports Stadia to medium usage in Offices, Hotels and Coffee Shops. Our hand dryers are low noise and provide a range of energy outputs that can be controlled by the facilities personnel.

On pages 33-35 we demonstrate the energy savings and CO<sub>2</sub> emissions of our hand dryers compared to using Conventional Hand Dryers or Paper Towels.



0.9g CO<sub>2</sub> per Dry

**RETURN TO INDEX** 

**1.1g** CO<sub>2</sub> per Dry **0.9g** CO<sub>2</sub> per Dry

## Thermal Electric Radiators & Panel Heaters

Thermal Electric Radiator Technology	40
Key Features of ATC Thermal Electric Radiators	44
ATC Smart Technology	45
Sizing Guide	46
The Smart RF Family	48
Sun Ray RF Thermal Electric Radiators	56
iLifestyle Thermal Electric Radiators	60
Merida RF Digital Panel Radiators	66
Neptune Low Level Radiators	68
Almeria ECO Digital Panel Heaters	70
Thermal Radiator Features	72

# **Eco-Friendly**

Our thermal electric radiators use thermal emission oil for a quick and eco-friendly heat-up time. Built-in Open Window Technology prevents heat loss and saves energy.



Lot 20 Compliant

## **Thermal Electric Radiator Technology**

#### **Electric Heating: How it Works**

ATC's Thermal Electric Range use a combination of convection and radiated heat, to provide an evenly distributed, comfortable warmth to any room.

#### Where to Use

Electric radiators are ideal for heating domestic and commercial settings, providing comfortable and consistent heat for spacious rooms.

#### Integrated Technology

These radiators can be used as stand-alone heaters or part of a whole-house heating system, with selected heaters operated by an app.

#### What's Inside?

Thermal electric radiators are oil filled, encased in aluminium, and contain an electric element.



#### **Did you Know?**

There are 3 basic methods of heat transfer: Conduction, Convection, and Radiation. ATC's Electric Thermal Radiator Range uses:

#### Convection

The transfer of heat through the physical movement of air or fluid from one location to another.

#### And

#### Radiation

The transfer of heat by electromagnetic waves.



## **Thermal Radiator or Panel Heater?**

## What Are the Key Differences?



## **Thermal Electric Radiator**

iLifestyle

- Robust, modern design
- Uses combined convection
   & radiant heating method
- Provides gradual warmth
- Lower running costs

## Provides great levels of comfort & warmth in spaces that are used frequently.

Living Rooms

Offices



Panel Heater Almeria ECO

- Lightweight, sleek design
- Uses convection heating method
- · Provides immediate heat
- Low purchase cost

## Effectively heats spaces that are used sparingly

Ideal for:





Bedrooms



Staircase Landings

Utility Rooms



Spare Rooms

Ideal for:



Kitchens

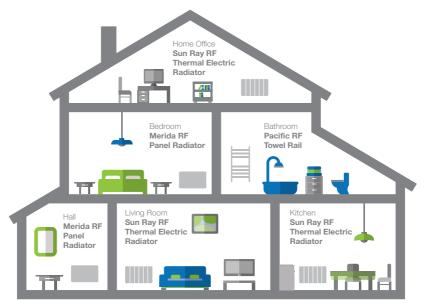


Receptions

## **Thermal Radiators & Panel Heaters**

Complementing one another in the home

### The Smart RF Residence



By using a combination of thermal electric radiators and panel heaters in settings such as the home, you avail of a comfortable, inviting warmth specifically tailored for each room.

ATC's range of Smart RF products allow for connectivity and controllability with the ability to control up to 30 heaters from your mobile phone.

Thermal Electric Radiators and Panel Radiators can also work in tandem in settings such as hotels, offices, apartment residences, schools & universities, sports & leisure facilities, and more.

## Suitable for:









$\wedge$		
⊞	Ŋ⊞	

\*\*\*

omo

Hospitality

Residential




Education



## Heat Distribution by Product Type


Results from the ATC test laboratory below demonstrate and compare the methods of heat distribution of different electric heaters.

## ATC SunRay RF Thermal Radiator 750w



- A Produces warm, controlled heat that reaches maxiumum temperature of 25.5 degrees.
  - Heat is distributed evenly from heat source.

## ATC Almeria-Eco Panel Heater 750w



- A Produces dry heat of up to 34 degrees; suitable for places that are used sparingly.
- B Heat is unevenly distributed from heat source.

## Key Features of ATC Thermal Electric Radiators

## Smart Controllability to 0.2°C

PID controllers use a control loop feedback method to control the heating element and are the most accurate and stable type of control system, with temperature accuracy to 0.2°C.

The ATC apps allow online programming from anywhere in the world. The radiator can also be controlled directly via controls on the heater.

## **Controllability & Connectivity**

ATC Thermal Electric Radiators offer a wide range of connectivity options. We offer a diverse selection of products with varying levels of controllability and connectivity options. Choose from direct control via the radiator's control screen right through to Smart Technology that can be connected and controlled on-the-go via your smart device.

## Accessible Technology

- Easy to read, modern TFT Display
- Manual Boost allows quick operation outside of programmed times
- Triac thermostat ensures long life & silent control
- Audible feedback confirms buttons which have been activated

## Warranty Information



iLifestyle

Sun Ray RF & Neptune



## **ATC Smart Technology**

## Connectivity: The Power of RF Radio Frequency Technology

Radio Frequency (RF) products communicate using a smart and robust RF Mesh gateway which allows for a more reliable and longer-reaching communication path between the heaters and the gateway.

## The Power of Wifi Direct Technology

Our Wi-Fi Direct products operate directly between each heater and the Wi-Fi router, ideal for single heaters with no need for a gateway

## **Easy to Program & Install**

Ease of set-up is a key point in the design of the ATC Smart Family of products.

Simple and robust mounting hardware with secure locking brackets ensure that these products sit perfectly and safely within the spaces they provide warmth.

The set-up and programming of both Wi-Fi Direct and RF-wireless systems is simple and intuitive, requiring minimal effort.

Easy to transport and easy to install.

## **Control at your Fingertips**

Gain complete control over your heating systems through our ATC Smart Apps: Tevolve (RF) and ATC Cala (Wi-Fi Direct).

- TRIAC electronic thermostat accurate to 0.2°C
- PID Intelligent Control
- Open Window Feature
- Adaptive Start
- Frost Protection for holiday
  homes





ATC Tevolve App – RF Products

ATC Cala App – Wi-Fi Direct Products



## **Electric Heating Sizing Guide**

<b>Floor Area</b> (Standard 2.4M / 8Ft Ceiling Height.)		In	sulation Leve	el
M <sup>2</sup>	Square Ft	Poor	Normal	Excellent
Up to 3M <sup>2</sup>	Up to 32Sq Ft	540W	300W	240W
Up to 6M <sup>2</sup>	Up to 65Sq Ft	1080W	600W	480W
Up to 9M <sup>2</sup>	Up to 97Sq Ft	1620W	900W	720W
Up to 12M <sup>2</sup>	Up to 129Sq Ft	2160W	1200W	960W
Up to 15M <sup>2</sup>	Up to 161Sq Ft	2700W	1500W	1200W
Up to 18M <sup>2</sup>	Up to 194Sq Ft	3240W	1800W	1440W
Up to 21M <sup>2</sup>	Up to 226Sq Ft	3780W	2100W	1680W
Up to 24M <sup>2</sup>	Up to 258Sq Ft	4320W	2400W	1920W
Up to 27M <sup>2</sup>	Up to 291Sq Ft	4860W	2700W	2160W
Up to 30M <sup>2</sup>	Up to 323Sq Ft	5400W	3000W	2400W

## Follow us on Social Media @ATC\_Electrical

**b**(in)

 $\bigcirc$ 

f

## **The Smart RF Family**





# We design with you in mind.

Hey **Alexa**, turn on my kitchen heating.

Hey **Google,** turn on my kitchen heating.

Our connected products work with both Amazon & Google devices.



# Explore the **ATC Smart Range**





## Sun Ray RF Thermal Electric Radiator

iLifestyle Thermal Electric Radiator





## Pacific RF Heated Towel Radiator

## Merida RF

Digital Panel Radiator

## **Manual Control on the Radiator**

All radiators are equipped with a large TFT screen.



## Merida Digital Panel Radiator

-



Pacific RF Heated Towel Radiator





## Take Control using our App



Apartments Change settings remotely



Hotels & Hostels Controllability from reception



#### Download

for FREE on your mobile, tablet or computer device



- Programmable 24/7 from anywhere in the world
- 3 program modes: Comfort, Eco & Frost Protection
- Can control up to 30 radiators
- Each radiator can be named
- Voice Control
- Monitor whole house energy usage with RF monitor



Offices Smart design



Holiday Homes Frost protection for piece of mind

#### **Voice Control**

🔿 amazon alexa







## Monitor your Electricity Consumption

Purchase the Sun Ray RF with a Power Monitor to gain insight into your total electricity consumption in your home, office, hotel, etc. The Power Monitor measures electrical current, providing an hourly reading of your electricity consumption. Couple this with the insights available thanks to the RF app on your radiator energy usage, and you'll be on your way to honing your electricity usage and reducing your energy bills.





Power Monitor sold separately: Product CodeRF-Monitor



## ATC **Sun Ray RF** Electric Thermal Radiators *Experience Unique*

#### Key Features Include:

- Wireless control via Gateway
   and App
- Voice control compatibility with Amazon Alexa and Google Assistant
- Silent electronic thermostat accurate to 0.2°C
- PID Intelligent Contro
- Open Window Feature
- Adaptive Start
- Digital Program control
- Landlord Mode for control in hotels, student accommodation etc.
- Stand-alone control on radiator
- Frost Protection
- Pin code lock



1150





The Sun Ray RF is an oil-filled thermal electric radiator which incorporates unique advanced technology and controllability in one radiator, leading the way in sustainable living.

### **Technical Details**

Product Code	RF350	RF500	RF750	RF1000
Number of Fins	3	4	6	8
Power W	350	500	750	1000
Insulation Class	Class 1	Class 1	Class 1	Class 1
IP Protection	IP20	IP20	IP20	IP20
Voltage (AC)	230	230	230	230
Dimensions (H x W x D) mm	580 x 340 x 100	580 x 420 x 100	580 x 580 x 100	580 x 740 x 100
Approvals	UKCA, CE, Rohs	UKCA, CE, Rohs	UKCA, CE,Rohs	UKCA, CE, Rohs
Weight (kg)	6.9	8.8	12.5	16.4

## **Technical Details continued**

Product Code	RF1250	RF1500	RF1800	
Number of Fins	10	12	12	
Power W	1250	1500	1800	
Insulation Class	Class 1	Class 1	Class 1	
IP Protection	IP20	IP20	IP20	
Voltage (AC)	230	230	230	
Dimensions (H x W x D) mm		580 x 1060 x 100	580 x 1060 x 100	
Approvals	UKCA, CE, Rohs	UKCA, CE, Rohs	UKCA, CE,Rohs	
Weight (kg)	20	23.9	23.9	

RAL Colour: RAL9016

(L)

YEAR

WARRANTY

YEAR

WARRANTY

## Popular Applications of the Sun Ray RF:



**RETURN TO INDEX** 

5 -







RF Gateway



On-the-go control via the ATC Tevolve App







## Introducing the iLifestyle

The award-winning Lifestyle radiator is now a Wi-Fi connected radiator!



#### Key Features Include:

- Smart controllability
- Digital connected heating solution
- Subtle design for any room
- Provides efficiency and comfort
- Maintenance free



The award-winning Lifestyle radiator is now a Wi-Fi connected radiator, offering smart controllability, efficient heating and maximum comfort. A maintenance free option once installed.

## **Technical Details**

Product Code	WLS500	WLS750	WLS1000	WLS1200
Number of Fins	3	5	6	7
Power W	500	750	1000	1200
Insulation Class	Class 1	Class 1	Class 1	Class 1
IP Protection	IP24	IP24	IP24	IP24
Voltage (AC)	230	230	230	230
Dimensions (H x W x D) mm		581 x 556 x 98		
Approvals	UKCA, CE	UKCA, CE	UKCA, CE	UKCA, CE
Weight (kg)	6.4	9.2	10.7	12

## **Technical Details continued**

Product Code	WLS1500	WLS1800	
Number of Fins	9	11	
Power W	1500	1800	
Insulation Class	Class 1	Class 1	
IP Protection	IP24	IP24	
Voltage (AC)	230	230	
Dimensions	581 x 876 x 98	581 x 1036 x 98	
(H x W x D) mm			
Approvals	UKCA, CE	UKCA, CE	
Weight (kg)	14.8	17.7	
DAL Colour DAL0010			


RAL Colour: RAL9010

## Popular Applications of the iLifestyle:



## Energy Cost Comparison iLifestyle vs Storage Heaters





#### **iLifestyle**

Total Cost Per Month	<b>€</b> 93.46
Total consumption per day	€3.12
Kw cost per hour <sup>1</sup>	€0.43
Area 18m <sup>2</sup>	1800w

Total Cost Per Month	<b>€1</b> 58
Total consumption per day	€5.27
Kw cost per hour <sup>1</sup>	€0.23
Area 18m <sup>2</sup>	3300w
eterage meater	

Storage Heater

Assumptions: The above figures are based on a 7 hour heating cycle using electricity on the night rate for the high heat retention storage heater. The thermal radiator is on at full capacity when heating, approx 50% capacity when at temperature, for 6 hours per day (2 in the morning and 4 in the evening on a standard day rate tariff.) Both heaters are worked on a 30 day month.

The calculation does not take into account the need for boost heating for the storage heaters in the evening.



<sup>1</sup> Day (€0.4623) Night rate (€0.228) on the Electric Ireland Nightsaver plan. Standing charge not included.

## Controllability whenever wherever



atc Smar

CREATE NEW ACCOUNT

• works with the **Google** Assistant





2.4 GHz Wireless Communications

## iLifestyle

## Estimate your Heating Consumption Costs

**Step 1**. Set up & customise based on the electricity unit rate (Kwh) from your energy supplier. Track by individual heater, entire home / premises, or zone within your home / premises. **Step 2.** Use your heaters as normal.

**Step 3.** Track the estimated consumption as recorded by the iLifestyle app or directly by individual heater







## ATC **Merida RF** Digital Panel Radiators *Experience Unique*

#### Key Features Include:

- On-the-go controllability via App & RF Gateway
- Use less energy and save money with PID Intelligent Control
- Conserve energy with Open
  Window Technology

- Customised heating schedule with Adaptive Start Feature
- Triac Electronic Thermostat ensures silent operation
- Low surface temperature option
- Pin code lock



Part of the ATC Smart family of heaters, the Merida RF incorporates advanced technology to ensure energy efficiency. Install with the Sun Ray radiator and Pacific RF Heated Towel Rail for a sublime heating experience.

## **Technical Details**

Product Code	MER500	MER750	MER1000	MER1500	MER2000
Power (W)	500	750	1000	1500	2000
Insulation Class		Class I	Class I	Class I	Class I
IP Protection	20	20	20	20	20
Voltage (AC)	230	230	230	230	230
(HxWxD ) mm		443 x 540 x 125			443 x 1000 x 125
Approvals		UKCA, CE, RoHs			
Weight (Kg)	5.7	5.7	6.2	7.9	9

## Popular Applications of the Merida RF:













Commercial

Hospitality

Sports & Leisure

Healthcare

Residential





Intuitive Display Screen



On-the-go control via the ATC Tevolve App











**RF** Gateway

## ATC **Neptune** Electric Thermal Radiators Simple to fit, operate & program!

Control multiple Neptune units with the \*Remote Control

a is

#### **Key Features Include:**

- 3 Operating Modes: Eco, Comfort & Frost Protection
- Filled with high quality thermic emission oil for quick heat-up time

#### **Improved Energy Efficiency:**

- Adaptive Start Technology
- PID Intelligent Control
- Open Window Technology



The ATC Neptune Electric Thermal Radiator is a high quality, low level aluminium radiator designed for heating areas with low level walls or areas where space is restricted.

## **Technical Details**

Product Code	LR950	LR1425	
Number of Fins	10	15	
Power W	950	1425	
Insulation Class	Class 11	Class 11	
IP Protection	IP24	IP24	
Voltage (AC)	230	230	
Dimensions (H x W x D) mm	340 x 865 x 96	340 x 1265 x 96	
Approvals	UKCA, CE, RoHs	UKCA, CE, RoHs	
Weight (kg)	12.8	19.2	
RAL Colour: RAL9016			

## \*Optional Infra Red Remote

Product Code	LR-REMOTE
Product Description	Remote Control for Low Level Electric
Radiator	

## **Popular Applications of the Neptune:**









## ATC **Almeria Eco** Digital Panel Heater



#### **Key Features Include:**

- Simple to install, program and operate
- Large, easy-to-read TFT LCD display screer
- 3 Operating Modes: Program, Manual, Landlord Mode
- 2 user adjustable temperature settings Comfort & Economy
- Dedicated boost facility with program advance mode
- Conserve energy with Open Window Technology
- Lockable Keypad



Install and program this energy efficient digital panel heater with ease. Its sleek design makes it perfect for use in a wide variety of settings.

## **Technical Details**

Product Code	DPH500-ECO	DPH750-ECO	DPH1000-ECO	DPH1500-ECO	DPH2000-ECO
Power (W)	500	750	1000	1500	2000
Voltage (V)	220-240	220-240	220-240	220-240	220-240
Frequency (Hz)	50	50	50	50	50
Thermostat	Electronically Adjustable between 5° and 30°				
Safety Cut-Out (°C)	120 <sup>0</sup>	120 <sup>0</sup>	120 <sup>0</sup>	110 <sup>0</sup>	120 <sup>0</sup>
Width (mm)	440	440	520	680	840
Depth (mm)	105	105	105	105	105
Height (mm)	440	440	440	440	440
Depth with Bracket (	mm) <b>110</b>	110	110	110	110
Weight (Kg)	4.3	4.3	4.5	5.5	6.5
IP Protection	24	24	24	24	24
Colour	White				
Approvals	CE, Intertek Gs, RoHS, ErP				
Eco-Design Lot 20			Yes		

## Popular Applications of the Almeria Eco:













### **Thermal Radiator Features**

Energy Efficiency	iLifestyle PROFESSIONAL	Sun Ray RF CONNECTED
Open Window Technology for energy savings	$\checkmark$	$\checkmark$
PID Intelligent Control accurate to 0.2°C	<ul> <li>Image: A set of the set of the</li></ul>	$\checkmark$
Triac Switching for long life and silent control	$\checkmark$	$\checkmark$
Adaptive Start function for energy savings	<ul> <li>Image: A set of the set of the</li></ul>	$\checkmark$
Ecologically friendly mineral heat transfer fluid	$\checkmark$	$\checkmark$

### Controllability

Voice Control via Amazon Alexa and Google Home	Solution	Solution
Remote control through App	$\checkmark$	$\checkmark$
Direct control via TFT screen	$\checkmark$	$\checkmark$

### **Key Features**

Landlord Mode for greater control	-	$\checkmark$
Password protected controls	-	$\checkmark$
Lockable controls	Sector 100	$\checkmark$
Manual Boost	$\sim$	$\overline{\diamond}$

### **Data Sources**

LOT 20 Eco Design Compliant programmable controls	$\checkmark$	$\checkmark$
Built-in consumption meter	$\checkmark$	$\checkmark$
Built-in fault detection	$\checkmark$	$\checkmark$



### Electric Heating Products

What is Radiant Heating?	76
Underfloor Heating	78
Heatstat Room Thermostat	80
Nexum RF Connected Thermostat	82
Pacific Towel Radiators	84
Bavaro Downflow Heater	90
Mirror Defog Heaters	92
Bathroom Range	94
Welcome Overdoor Heater	96
Radiant Ceiling Heaters	100
Hot Top Infrared Heater	102

Electric heating is cheaper to install than gas, has no maintenance costs and lasts for up to 50% longer than the average gas boiler. (Electric.ie)

### What is Radiant Heating

Radiation is a method of heat transfer used in many electrical heating products.

### **How it Works**

These products emit **electrical energy** in a way that heats objects and surfaces without affecting the air in between.

Radiant heating does not heat spaces, but rather its energy **heats up people and objects directly.** 

### **Did you Know?**

When you're enjoying the feeling of warmth on your skin when sunbathing, this is heat radiation in action!

Think about it – the sun's heat energy directly heats your body, but doesn't heat the air. That's why a cool breeze can feel most welcome on a hot day!



# Next Day Delivery Across Ireland\*



### 353 (1) 467 8301 | sales@atc.ie | @atc.ie

\*For orders placed by 2.30pm

## ATC Electric Underfloor Heating

It's like Walking on Sunshine

### **Key Features Include:**

- Luxurious comfort
- Single end connection for easy instal
- Can be controlled by ATC HS500 Digital Thermostat or the Nexum RF Thermostat
- Maintenance free
- Minimises dust & air movement



Experience Luxurious comfort – electric under floor heating is an efficient and economical addition or alternative to standard heating systems. Suited to residential and hospitality settings such as bathrooms and kitchens.

### **For Tiled Floors Only**

The ATC range of electric underfloor heating mats should be installed by an electrician or installer who has knowledge of underfloor heating installations. The heating mats can only be installed under tiles. It is recommended that the mat is laid on an insulation board such as the F-Board. This will speed up heating time and also ensure that 97% of the heat output is upwards. Heating mats are primarily used for direct heat installations.

### **Product Features**

- Heating load is 160w/m<sup>2</sup>
- Mat sizes from 0.5M<sup>2</sup> through to 16.3M<sup>2</sup>
- Mats can be joined together at the thermostat
- Optional Digital thermostat available for simple and accurate control
- · Minimises dust and air movement
- Must be installed on F-Board insulation board for most efficient heat output

### Warranty

• 10 year Warranty on cable mats\*

\* With return of completed warranty document or else 12 month warranty.



# 

### **Table of Heating Mat Sizes**

Code 160W/M²	Output W	Width M	Area M²
LDTS 160/ 0.5	80	0.5	0.5
LDTS 160/ 1	160	0.5	1.0
LDTS 160/ 1.5	240	0.5	1.5
LDTS 160/ 2	320	0.5	2.0
LDTS 160/ 2.5	400	0.5	2.5
LDTS 160/ 3	480	0.5	3.0
LDTS 160/ 3.5	560	0.5	3.5
LDTS 160/ 4	640	0.5	4.0
LDTS 160/ 5	800	0.5	5.0
LDTS 160/ 6	960	0.5	6.0
LDTS160/7	1120	0.5	7.0
LDTS160/ 8	1280	0.5	8.0
LDTS160/ 10	1600	0.5	10.0
LDTS160/11	1760	0.5	11.0
LDTS160/ 12	1920	0.5	12.0
LDTS160/ 13.3	2150	0.5	13.3
LDTS160/ 16.3	2600	0.5	16.3

### **Technical Details**

Model	ATC Ecofloor Underfloor Heating
Product Code	LDTS160/XX
Heat Cable Colour	Orange
Connection Cable Colour	r Black
Electrical Specification Voltage (Volts)	1 <b>s</b> 230-240 Vac 1Ø
Frequency (Hertz)	50
Power (Watts)	160w/M <sup>2</sup>
Product Specifications	3
Mat Width (M)	0.5
Heating type	Direct
Complete with floor prob	e No
Connection Cable length	(M) 3

## ATC **HeatStat** Digital Thermostat





### Key Features Include:

- Touch sensitive controls
- Large easy to read LCD screen
- Automatic timer with boost mode
- Dedicated manual mode
- Switches 16A resistive load
- Comes with floor probe
- Childlock feature

The HeatStat Digital Thermostat is a multi-function digital thermostat that is easy to program and control all electric heating products, including electric underfloor heating. The large, easy to read LCD screen is controlled by touch sensitive buttons allowing many control options.

### **Technical Details**

Model	HeatStat Room thermostat		
Product Code	HS500		
Colour	White		
Electrical Specifications			
Voltage (Volts)	220-240 Vac		
Frequency (Hertz)	50-60		
Switching Capacity (Amps)	16A Resistive, 1A Inductive		
Control	Touch sensitive buttons		
Double Insulated	Yes		



### **Underfloor Heating**

Supplied with Floor probe for Electric Under Floor heating control

#### **Program Specifications**

Program Type	4 On / Off per day
Program Days	5 & 2, 6 & 1, 7, Off
Control Type	Floor / Room / Floor & Room
Open Window Control	Yes
Manual Mode	Yes
Holiday Mode	Yes
Childlock Mode	Yes
Automatic Timer with Boost Mod	e Yes
Temperature Range (Adjustment)	5° to 35°C
Mounting and Installation	



Installation	Wall Mounted	
Dimensions ( HxWx D) mm	86 x 86 x 16	
IP Rating	20	







## ATC **Nexum RF** Connected Thermostat



### Key Features Include:

- Thermostat Function to control indoor temperature
- Compatible with most electrical underfloor heating brands and floor sensors
- Compatible with immersion heaters, outdoor heating and panel heaters
- Flexible programming 30 or 60 minute intervals
- Pin code key lock







The Nexum is an RF connected digital thermostat which offers full controllability of any electric heating product, from underfloor heating to water heaters to panel heaters. Perfect for both commercial and domestic applications.

### **Technical Details**

Model	ATC Nexum RF connected thermostat		
Product Code	RF-STAT		
Colour	White		
Electrical Specifications			
Voltage (Volts)	220-240 Vac		
Frequency (Hertz)	50-60		
Switching Capacity (Amps) Power (Watts)	16 (Resistive) 1 (Inductive) 3600 Max		
Control	Touch sensitive buttons		
Insulation Class	CL.II		
Communication	Yes, RF Gateway required		
Program Specifications	res, in Galeway required		
Program Type	up to 48 On off per day (30 min Blocks)		
Program Days	5 & 2, 6 & 1, 7, Off		
Control Type	Room, Room and Floor, Floor only		
Timer mode	Yes - No Temperature Control on / off only		
Open Window Control	Yes		
Adaptive start	Yes		
Boost	Yes		
Manual Mode	Yes		
Holiday mode	Yes		
Runback / Landlord mode	Yes		
°C or °F	Yes		
Controls lock	Yes , with or without pin code		
Works With Amazon Alexa	Yes (When connected to RF Gateway)		
Works With Google assistant	Yes (When connected to RF Gateway)		
Works with other floor probes (NTC@25°C)	°C) Yes, 6.8kΩ, 10kΩ, 12kΩ, 15kΩ, 33kΩ, 47kΩ		
Comes Complete with floor probe	Yes		
Mounting and Installation			
Installation Wa	Wall mounted, 35mm recessed or Surface box required		
Dimensions ( HxWx D) mm	86 x 86 x 16		
IP Rating	20		







## ATC **Pacific** Heated Towel Radiators

### Ideal for bathrooms and kitchens



### **Key Features Include:**

- Quick and easy to install
- Fitted with pre-wired electric element
- 100% leak tested
- 2 Year long life warranty



ATC Pacific Heated Towel Radiators are modern in design and aesthetically pleasing to the eye. Manufactured with carbon steel ensuring product longevity and high quality.

### **Technical Details**

Model	ATC Pacific Heated Towel Radiators			
Product Code	TRC800-500ELE300	TRC1100-500ELE300	TRW800-500-ELE300	TRC800-500-MEG300
Colour	Chrome	Chrome	White	Chrome
<b>Electrical Specification</b>	S			
Voltage (Volts)	230-240 Vac 1Ø	230-240 Vac 1Ø	230-240 Vac 1Ø	230-240 Vac 1Ø
Frequency (Hertz)	50	50	50	50
Power (Watts)	300	300	300	300
Running Current (Amps)	1.3	1.3	1.3	1.3
Insulation Class	CL.I	CL.I	CL.I	CL.I
Cable Entry	Left	Left	Left	Left
Product Specifications				
Thermostat type	Fixed	Fixed	Fixed	Adjustable
Temperature settting	70°C	70°C	70°C	30°C-60°C in 5 steps
Thermal Fuse	110°C	110°C	110°C	Electronically limited
Mounting & Installation				
Installation	Wall mounted	Wall mounted	Wall mounted	Wall mounted
Dimensions (HxWxD) mm	800 x 500 x 110	1100 x 500 x 110	800 x 500 x 110	800 x 500 x 110
Weight (Kg)	8.9	11.7	8.9	8.9

Χ5



IP Rating

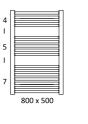


Χ5

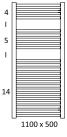
Hospitality







Χ5



Χ4

## ATC **Pacific RF** Towel Radiator

### Smart Heating, Simple Controllability



### **Key Features Include**

- On-the-go controllability via App and RF Gateway
- Simple to install, program and operate
- Large, easy to read
   TFT LCD display

- 4 Operating Modes: Eco, Comfort, Frost Protection, Landlord Mode
- PID Intelligent Control
- Open Window Technology
- Adaptive Start Feature
- Available in white, black or chrome



Part of the ATC Smart Range of products, the Pacific RF Towel Radiator provides smart connected heating, and has been designed to be used in conjunction with the Sun Ray RF and Merida RF heaters.

### **Technical Details**

Model	AT	C Pacific RF Towel Radiat	or
Product Code	RFTR780WH	RFTR780BL	RFTR780CR
Colour	White	Black	Chrome
Height (mm)	780	780	780
Electrical Specifications			
Voltage (Volts)	230-240 Vac 1Ø	230-240 Vac 1Ø	230-240 Vac 1Ø
Frequency (Hertz)	50	50	50
Power (Watts)	300	300	300
Running Current (Amps)	1.3	1.3	1.3
Insulation Class	CL.II	CL.II	CL.II
Cable Entry	Right	Right	Right
Mounting & Installation			
Installation	Wall mounted	Wall mounted	Wall mounted
Dimensions (HxWxD) mm	780 x 500 x 120	780 x 500 x 120	780 x 500 x 120
Height including controls (mr	n) 860	860	860
Weight (Kg)	9	9	9
IP Rating	44	44	44

### **Technical Details** continued

Model	ATC Pacific RF Towel Radiator		
Product Code	RFTR920WH	RFTR920BL	RFTR920CR
Colour	White	Black	Chrome
Height (mm)	920	920	920
Electrical Specifications			
Voltage (Volts)	230-240 Vac 1Ø	230-240 Vac 1Ø	230-240 Vac 1Ø
Frequency (Hertz)	50	50	50
Power (Watts)	450	450	450
Running Current (Amps)	2.0	2.0	2.0
Insulation Class	CL.II	CL.II	CL.II
Cable Entry	Right	Right	Right
Mounting & Installation			
Installation	Wall mounted	Wall mounted	Wall mounted
Dimensions (HxWxD) mm	920 x 500 x 120	920 x 500 x 120	920 x 500 x 120
Height including controls (mr	n) 1000	1000	1000
Weight (Kg)	11	11	11
IP Rating	44	44	44

Continued on the next page

### **Technical Details** continued

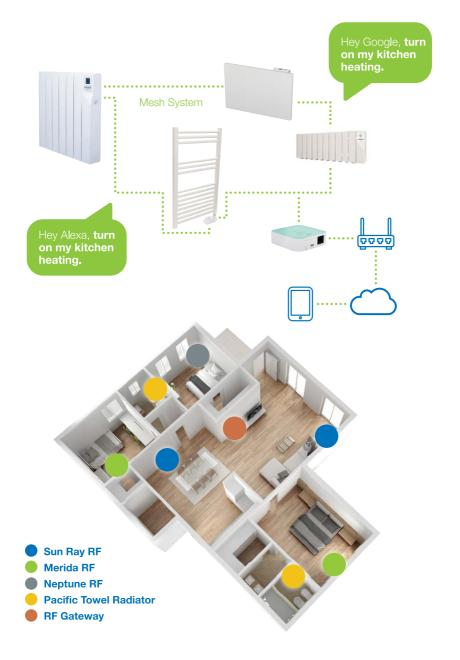
#### Program Specification (For all models)

Program Type	up to 48 On off per day (30min Blocks)	
Program Days	5 & 2, 6 & 1, 7, Off	
Open window control	Yes	
Adaptive Start	Yes	
Boost	Yes	
Manual Mode	Yes	
Holiday mode	Yes	
Runback / Landlord mode	Yes	
°C or °F	Yes	
Controls lock	Yes , with or without pin code	
Works With Amazon Alexa	Yes (When connected to RF Gateway)	
Works With Google assistant	Yes (When connected to RF Gateway)	



### **The Smart RF Family**





## ATC **Bavaro** Bathroom Downflow Heater

### **Key Features Include:**

- Easy to instal
- Wall mounted
- Two power settings: 1kW & 2kW
- Pull cord operation
- Three colour neon indicator
- Electronic thermostat
- Dual safety cutouts with self resetting high level thermostat & thermal fuse \_\_\_\_\_\_



Sleek pullcord design producing a warm downflow of air to warm cold bathroom settings. Wall mounted and easy to install.

### **Technical Details**

ng	
lse	
22	







## ATC Defog Heaters

### Eliminate steamed up Mirrors

### **Key Features Include:**

- Self-adhesive, easy-to-fit heating pad
- Economical running costs
- Maintenance free
- Ultra slim design sits comfortably and discreetly behind mirror
- Wires into existing bathroom light fitting / fan
- Supplied with 1m cable




Say goodbye to blurred, steamy mirrors thanks to the ATC mirror defog heater. Simple to fit, highly economical to run – luxury without the price!

### **Technical Details**

Model	ATC Defog Heaters			
Product Code	R-1111	R-1121	R-2121	R-2141
Colour	N/A	N/A	N/A	N/A
Electrical Specifications Voltage (Volts)	230-240 Vac 1Ø	230-240 Vac 1Ø	230-240 Vac 1Ø	230-240 Vac 1Ø
Frequency (Hertz)	50	50	50	50
Power (Watts)	15	25	50	100
Running Current (Amps)	0.07	0.11	0.22	0.44
Insulation Class	CL.I	CL.I	CL.I	CL.I
Power Density (w/m²)	200	200	200	200
Cable length (m)	1	1	1	1
Mounting & Installation Installation	Adhesive to Mirror	Adhesive to Mirror	Adhesive to Mirror	Adhesive to Mirror
Dimensions (HxWxD) mm	252 x 274 x 1	274 x 574 x 1	519 x 524 x 1	524 x 1024 x 1
Connection thickness (mm)	5	5	5	5
Weight (Kg)	0.08	0.14	0.25	0.41
IP Rating	44	44	44	44







## ATC Bathroom Range

### A Heat Stat Room Thermostat & Under Floor Heating Stat

- Room thermostat complete with floor probe
- Touch sensitive controls
- 5°C to 35°C range
- Switches 16A resistive load
- Automatic timer with boost mode
- Can be used as an under floor heating thermostat

### **B** Bavaro Downflow Heater

- IP22 Bathroom Heater
- Smart Design
- 2 Output Stages 1Kw and 2Kw
- Pull Cord Switch & LED
- 30 Minute Countdown Timer
- Dual Safety Cut-out
- IP22 Can be installed in Bathrooms

### **Defog Heater**

- Eliminate steamed up Mirrors
- Simple to fit
- Low cost
- Economical to run just 0.1 cent per hour!
- · Completely safe and maintenance free



### D Pacific Heated Towel Radiators

#### Chrome or White

- Quick and easy to install
- Frost resistant to -35°C
- · Fitted with electric pre-wired element
- Protected by a temperature sensor
- Suitable for connection to an external timer or intelligent building system

### E Ecosun Under Floor Heating

It's like walking on sunshine

- Heating load is 160w/m<sup>2</sup>
- 15 mat sizes to suit various applications
- Sizes range from 0.5 m<sup>2</sup> to 16.25 m<sup>2</sup>
- Mats can be joined together at the thermostat
- · Easy to install single end connection





## ATC **Welcome** Overdoor Heater



### Key Features Include:

- Attractive Matt Chrome finish
- 3 settings: Cool, Half Heat and Full Heat
- Hand held Infra-red Remote
   Control included
- Durable design
- Contact for remote switching

Infra-red remote control



The Welcome Overdoor Heater provides comfortable warm air when you enter any premises. The powerful air velocity creates a barrier to the outside cold air. Ideal option for the Commercial, Retail and Hospitality sectors, this aesthetically pleasing Overdoor Heater has some key features that differentiates it from other Overdoor heaters.

### **Technical Details**

Model	Welcome Overdoor Heater	
Product Code	WEL3000	
Colour	Silver/Black	
Frequency (Hz)	50	
<b>Electrical Specifications</b>		
Voltage (Volts)	230-240 Vac 1Ø	
Frequency (Hertz)	50	
Power (Watts)	3000 / 1500 / 50 / 0	
Running Current (Amps)	0/ 0.21 / 6.5 / 13	
Insulation Class	CL.I	
Product Specifications		
Control	Onboard/ Hand Held IR Remote/ Volt free contact	
Settings	Full Heat / Half Heat / Cool Down / Off	
Pre-wired	1m cable	
Mounting & Installation		
Installation	Wall mounted	
Dimensions (HxWxD) mm	140 x 600 x 200	
Weight (Kg)	7	
IP Rating	20	





Hospitality





## ATC **Low Temperature** Radiant Ceiling Heaters

### **Key Features Include:**

- Energy efficient & low energy costs
- Draught and noise free
- Ceiling mounting allows flexible use of floor and wall space
- Designed for quick and easy installation on suspended ceilings
- Bracket supplied for easy mounting onto conventional ceiling
- Attractive white finish
- Two panel sizes available



Providing an economical and draught free means of heating in commercial premises, the ATC low temperature radiant ceiling heaters provide radiant warmth from above, designed to free up wall space that is both out of sight and out of reach.

### **Technical Details**

Model	ATC Ecosun Low Temperature Radiant Panels		
Product Code	E300u	E600u	
Colour	White	White	
Electrical Specifications			
Voltage (Volts)	230-240 Vac 1Ø	230-240 Vac 1Ø	
Frequency (Hertz)	50	50	
Power (Watts)	300	600	
Running Current (Amps)	1.3	2.6	
Insulation Class	CL.I	CL.I	
Mounting & Installation			
Installation	Ceiling / Surface*	Ceiling / Surface*	
Dimensions (HxWxD) mm	30 x 592 x 592	30 x 592 x 1192	
Weight (Kg)	5	10	
IP Rating	44	44	
* Opilian Opial an Oppian and parts		11)	

\* Ceiling Grid or Surface mounted, (Supplied with Ceiling Bracket)



### Low Temp Heater:

Easy control via the HeatStat Room Thermostat



# 

### **Design Facility**

We are committed to providing comprehensive technical support for all your radiant ceiling heating projects. We now offer the most comprehensive design service yet. Simple sketches and dimensions can be converted into a professional drawing plan and quotation. All plans can be electronically sent and received for maximum efficiency e-mail: sales@atc.ie

## ATC **High Temperature** Radiant Ceiling Heaters

### Key Features Include:

- Energy efficient
- Draught and noise free
- Can be ceiling or wall mounted with optional tilt wall brackets
- Optional protective grille available
- Attractive finish
- Three panel heat outputs available: 1800W, 2400W, 3600W



Providing an economical and draught free means of heating in commercial, agricultural and industrial premises.

### **Technical Details**

Model	ATC Ecosun	High Temperature Rad	iant Panels
Product Code	S18-PLUS	S24-PLUS	S36-PLUS
Colour	White / Grey	White / Grey	White / Grey
Electrical Specifications			
Voltage (Volts)	230-240 Vac 1Ø	230-240 Vac 1Ø	380-415 Vac 3Ø
Frequency (Hertz)	50	50	50
Power (Watts)	1800	2400	3600
Running Current (Amps)	7.8	10.4	5 (per Ø)
Insulation Class	CL.I	CL.I	CL.I
Mounting & Installation			
Installation	Ceiling / Wall*	Ceiling / Wall*	Ceiling / Wall*
Dimensions (HxWxD) mm	60 x 250 x 1500	60 x 250 x 1500	60 x 350 x 1500
Weight (Kg)	9.9	9.9	13.9
IP Rating	X4	X4	X4

\* Wall mounted with optional separate bracket

### **Ecosun Accessories**

Code	Ecosun Accessories
5401785 -PLUS	Tiltable Wall Brackets for S18, S24 & S36 Heaters
5401792	Protective Grille for S18 & S24 Ecosun Heater
5401794	Protective Grille for S36 for Ecosun Heater

### **Design Facility**

We are committed to providing comprehensive technical support for all your radiant ceiling heating projects. We now offer the most comprehensive design service yet. Simple sketches and dimensions can be converted into a professional drawing plan and quotation. All plans can be electronically sent and received for maximum efficiency e-mail: sales@atc.ie

## ATC Hot Top Long Wave Radiant Heater

Discreet heating without light or glare

### **Key Features Include:**

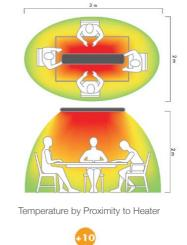
- Low profile aluminium finish
- Exceptional heat output
- Choose from 1800W or 2400W
- Silent Operation
- Discreet without any light or glare
- IP55 High Performance Protection
- Brackets and 3m Cable supplied



The ATC Hot Top Radiant Heater uses Long Wave technology to create a new experience in heating, offering a discreet presence without any light or glare. Specifically for use in partially covered outdoor areas.

### **Technical Details**

Model	ATC Hot Top Long Wave Radiant Heater		
Product Code	9824		
Colour	Black		
Electrical Specifications			
Voltage (Volts)	230-240 Vac 1Ø		
Frequency (Hertz)	50		
Power (Watts)	2400		
Running Current (Amps)	10.4		
Insulation Class	CLI		
Mounting & Installation			
Installation	Wall or Ceiling		
Dimensions (HxWxD) mm	80 x 201 x 1010		
Weight (Kg)	6.4		
IP Rating	55		





### **Outdoor Heating Range**

Alfresco	106
Riviera	108
Sienna	110
Optional Mounting Brckets	112
Bluetooth Heating Controller	114
Heating Areas	116
Cost Savings	118



## ATC **Alfresco** Outdoor Infrared Electric Heaters

### **Key Features Include:**

- Easy to install
- Low running costs
- Even spread of instant heat
- Weatherproof IP55
- Silent running
- Wall bracket included
- Portable stand (optional)
- Time lag controller (optional)



An energy efficient, short wave infrared heater that can be used even in wet conditions, ideal for use in residential or hospitality settings.

### **Technical Details**

Model	ATC Alfresco Outdoo	or Infrared Electrical Heaters
Product Code	ALH1800	ALH1800-P-TRI
Colour	Black	Black
Electrical Specifications		
Voltage (volts)	230-240 Vac 1Ø	230-240 Vac 1Ø
Frequency (Hertz)	50	50
Power (Watts)	1800	1800
Running Current (Amps)	7.8	7.8
Insulation Class	CL.I	CL.I
Lamp Type	Tungsten Quartz	Tungsten Quartz
Emmission	IR-A	IR-A
Product Specifications		
Mounting Height (M)	2.3	1.8-2.1 on tripod
Heating Area (M²)	6	6
Minimum Cable size	3 x 1.5²	3 x 1.5 <sup>2</sup>
Supplied with or without cable	Without	With (4M) – Prewired with plug
Supplied with integral switch	No	Yes
Dimmable (With Controller)	Yes	Yes
With / Without grill	With	With
Compatible with Tripod	No	Yes
Vertical Mounting	No	No
Replaceable Lamp	Yes	Yes
Supplied with hanging chain	Yes	No
Mounting & Installation		
Installation	Wall / Ceiling Hanging	Free Standing
Dimensions (HxWxD) mm	120 x 830 x 38	120 x 830 x 38
Tripod height (M)	N/A	2.1
Clearance Required above (mm)	300	300
Weight (Kg)	1.7	12.5
IP Rating	55	55
(-) <u>**</u> *	. > > .	









Commercial

Hospitality

Residential





\* Lamps are consumables and not covered under warranty

## ATC **Riviera** Outdoor Quartz Infrared Electric Heaters




Image shows 4kW Riviera Heater

#### **Key Features Include:**

- Easy to install
- Low running costs
- Even spread of instant heat
- Weatherproof IP55
- Silent running

108

- Available in silver and black
- Multiple mounting heights
- Multiple mounting options



A high performance infrared electric heater that is suitable for many applications, industries and environments. Unique in their mounting abilities – can be wall or ceiling mounted, or hung from a height to provide heat in unusual locations.

#### **Technical Details**

Model	Riviera 2000W	Riviera 4000W	Riviera 6000W
Product Code	RIV200   RIV200-SL	RIV400   RIV400-SL	RIV600   RIV600-SL
Colour	Black   Silver	Black   Silver	Black   Silver
Electrical Specifications			
Power output (Watts)	2000	4000	6000
Voltage	220-240	220-240	220-240
Frequency (Hertz)	50-60	50-60	50-60
Current (Amps)	9	18	3 x 9
Lamps	1	2	3
Lamp Arrangement	Single	Stacked Vertically	Stacked Vertically
Lamp type	Gold	Gold	Gold
Emmission	IR-A	IR-A	IR-A
Mounting and Installation			
Installation	Wall/Ceiling/Hanging	Wall/Ceiling/Hanging	Wall/Ceiling/Hanging
Mounting height	2.5-3	3-4	3-4
Heating Area (M²)* @45°	10	24	32
Heating Area (M²)* when hung	10 @ 3m	32 @ 4m	48 @ 4m
Minimum cable size	3 x 1.5 <sup>2</sup>	3 x 2.5 <sup>2</sup>	5 x 1.5 <sup>2</sup>
Supplied with or without cable	Without	Without	Without
Lamps switchable or all togethe	r N/A	All Together	All Together
Dimmable (With controller)	Yes	Yes	Yes
With/without grill	With	With	With
Dimensions & Weight			
Dimensions ( HxWx D) mm	235 x 496 x 313	375 x 496 x 313	515 x 496 x 313
Weight (Kg - Nett)	2.2	3.0	3.8
IP Rating	IP55	IP55	IP55





\* Lamps are consumables and not covered under warranty

## ATC **Sienna** Outdoor Quartz Infrared Electric Heaters



Image shows 2.2kW Sienna Heater

#### **Key Features Include:**

- Easy to install wall mounted only
- Low running costs
- Even spread of instant heat
- Weatherproof IPX5
- Silent running
- Available in silver and black
- 2.2kW models come complete with protective grill
- Pre-wired with cable (5m on 2.2kW and 1.5m on 4kW)



High performance, superior finished infrared outdoor heater fitted with low glare lamps to provide a comfortable level of heat. Suitable for a large range of applications, such as commercial, hospitality and sports & leisure.

#### **Technical Details**

Model	Sienna 2200	Sienna 4000
Product Code	SIE2.2KW-BL   SIE 2.2KW-SL	SIE4KW-BL  SIE4KW-SL
Colour	Black   Silver	Black   Silver
Electrical Specifications		
Power output (Watts)	2200	4000
Voltage	220-240	220-240
Frequency (Hertz)	50-60	50-60
Current (Amps)	10	18
Lamps	1	2
Lamp Arrangement	Single	Stacked Vertically
Lamp type	Low Glare	Low Glare
Emmission	IR-A	IR-A
Mounting and Installation		
Installation	Wall (@45° Only)	Wall (@45° Only)
Mounting height	2.7 - 3m	3-3.5m
Heating Area (M²)* @45°	10 - 15	20 - 32
Minimum cable size	3 x 1.5 <sup>2</sup>	2x (3 x 1.5²)
Supplied with or without cab	ole With (5m)	With (2 x 1.5m)
Lamps switchable or all toge	other N/A	Separate supplies for each lamp
Dimmable (With controller)	Yes	Yes
Dimensions & Weight		
Dimensions ( HxWx D) mm	195 x 465 x 113	195 x 910 x 113
Weight (Kg - Nett)	2.45	4.05
IP Rating	IPX5	IPX5





Commercial

Hospitality

**Sports & Leisure** 



\* Lamps are consumables and not covered under warranty

## **Optional Mounting Brackets**

Sienna Outdoor Optional Mounting Brackets





Product Code	Description	Colour	Dimensions
SIE-BL66-Pole	Pole Bracket. Opens up to 66mm	Black	34-66mm diameter
SIE-SL66-Pole	Pole Bracket. Opens up to 66mm	Silver	34-66mm diameter
SIE-BL100-Pole	Pole Bracket. Opens up to 100mm	Black	70-100mm diameter
SIE-SL100-Pole	Pole Bracket. Opens up to 100mm	Silver	70-100mm diameter
SIE-CI41-Short-Hook	150mm Hook for under awnings and parasols. Opens up to 41mm	Cast Iron	150 x 50 x 47mm
SIE-SL41-Short-Hook	150mm Hook for under awnings and parasols. Opens up to 41mm	Silver	150 x 50 x 47mm
SIE-CI41-Long-Hook	300mm Hook for under awnings and parasols. Opens up to 41mm	Cast Iron	300 x 50 x 47mm
SIE-SL41-Long-Hook	300mm Hook for under awnings and parasols. Opens up to 41mm	Silver	300 x 50 x 47mm
SIE-CI100-Tri	Triple bracket for 3 heaters on Pole with Hinged opening Max 100mm pole	Cast Iron	40-130mm diameter
SIE-SL100-Tri	Triple bracket for 3 heaters on Pole with Hinged opening Max 100mm pole	Silver	40-130mm diameter
SIE-CI-Standard	Standard bracket	Cast Iron	150 x 90 x 30mm
SIE-SL-Standard	Standard bracket	Silver	150 x 90 x 30mm
SIE-BL-Expand-Bracket	Expanding Wall Bracket	Black	500 x 40 x 40mm
SIE-SL-Expand-Bracket	Expanding Wall Bracket	Silver	500 x 40 x 40mm



Extendable bracket closed



Extendable bracket open

# ATC **Bluetooth** Heating Controller



#### **Key Features Include:**

- Controls radiant heaters up to 4.4kW
- Easy-to-use app available on App Store & Google Play
- Delay off timer feature
- Zone control when using multiple controllers
- Separate IR remote provides 5-step control



The Bluetooth Heating Controller allows total control of radiant heating such as the full ATC Outdoor Heating Range, up to 4.4kW. Controllable via app or remote control.

#### **Technical Details**

Product Code:	INFRA4400
Electrical Supply:	220 – 240vAC 50/60 Hz Single phase
Max Rating:	4.4kW
Control Type:	0-100% Variable output (Bluetooth) 5 Step (IR Control)
Dimensions:	195 x 118 x 63mm (whd)
IP Rating:	IP56
Connections:	3x L/N/E 4mm <sup>2</sup> Screw Connections 1x Supply, 2x Output Joined
Soft Start	Yes
(L) ★★★	









Commercial

Hospitality

Residential

Sports & Leisure



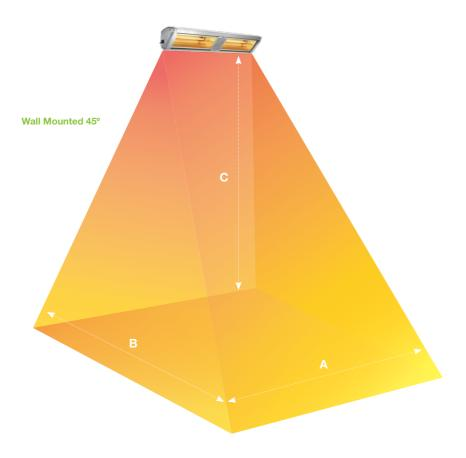


In cases where Bluetooth is not used, the INFRA4400 comes with a separate IR remote providing 5-step control.



### **Heating Area Sienna**

Heating Area m<sup>2</sup>



Model	Wall Mounted 45°					
	Α	В	С			
SIE2.2KW	5	3	3			
SIE4KW	8	4	4			

It is recommended to install Outdoor radiant heaters protected from strong breezes or crosswinds. Based on average ambient temperature of 10°C.



## **Heating Area Riviera**

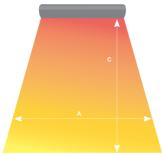
Heating Area m<sup>2</sup>

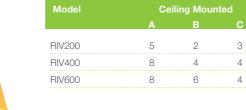
#### Wall Mounted 45°



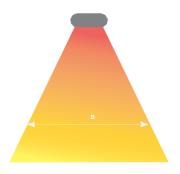
Model	Wall Mounted 45°					
	Α	В	С			
RIV200	5	2	3			
RIV400	8	3	4			
RIV600	8	4	4			

#### **Ceiling Mounted**









It is recommended to install Outdoor radiant heaters protected from strong breezes or crosswinds. Based on average ambient temperature of 10°C.

End View

## **Cost Savings**

#### Alfresco Cost Savings



Annual Energy Cost: **€1,373.91** Annual CO<sub>2</sub> Output: **749kg** 

#### Savings per Year: €4,800.09\*



Annual Energy Cost: **€6174.00** Gas Annual CO<sub>2</sub> Output: **5802kg** 

#### **Riviera Cost Savings**





Annual Energy Cost: **€1,526.57** Annual CO<sub>2</sub> Output: **833kg**  Annual Energy Cost: **€6174.00** Gas Annual CO<sub>2</sub> Output: **5802kg** 

Savings per Year: €4,647.43\*



Annual Energy Cost: **€3,053.13** Annual C0, Output: **1665kg** 

Savings per Year: €3,120.87\*



Annual Energy Cost: **€6174.00** Gas Annual CO<sub>2</sub> Output: **5802kg** 

\*Based on heaters operating 7 days @ 6 hours per day, 42 weeks per year. Figures correct as of November 2022. Calculations made based on 1.8kW Alfresco / 2kW Riviera / 4kW Sienna heaters at energy cost of €0.43 / kW. Gas heaters burning 1.1kg gas / hour, with price of 11kg bottle @ €35.

The **Riviera** heaters are very good and give off excellent heat. It was really helpful that we could hang the 4 Kw in the marquee which gives of excellent heat and creates a lovely atmosphere. **PM**  The six **Sienna** heaters that we installed on the balcony of the Clubhouse have gone down a treat with the members. It has transformed the area as the members are much happier dining outside in the nice warm area. I think some of them might be in touch themselves for their houses. **JB** 

## Look at what people are saying about ATC Outdoor Heating

The **Alfresco Portable** heat is a god send for the balcony in our apartment. Just plug it in and the whole balcony is warm. **CD**  Due to recent restrictions, we needed to transform our outdoor area so we could maximise our space and keep our staff and patrons safe and warm. The **Alfresco** heaters suited the job perfectly and were extremely cost effective. **TH** 

## Contact sales@atc.ie for information on ATC Air Curtains

E CM





## Domestic Ventilation

Punto Standard Fans	124
Punto EVO Fans	126
Punto Filo Fans	128
Punto Ghost Fans	129
Punto Four	129
Record M10/4T	130





## **Punto** Standard Fans



Axial fan

• IPX4 Rated

#### **Technical Details**

Code	Model	Watts	Amps	l/s	Pa	m3/hr
11201	Punto M100/4"	18	0.1	25	29	90
11641	Punto M100/4" P	18	0.1	25	29	90
11211	Punto M100/4" T	18	0.1	25	29	90
11681	Punto M100/4" PIR	18	0.1	25	29	90
11683	Punto M100/4" A PIR	18	0.1	25	29	90
11221	Punto M100/4" A	18	0.1	25	29	90
11646	Punto M100/4" A P	18	0.1	25	29	90
11231	Punto M100/4" A T	18	0.1	25	29	90
11603	Punto M100/4" T HCS	18	0.1	25	29	90
11613	Punto M100/4" A T HCS	18	0.1	25	29	90
11203	Punto M100/4" 12V	18	0.1	25	29	90
11223	Punto M100/4" A 12V	18	0.1	25	29	90
11683	Punto M100/4" A PIR	18	0.1	25	29	90
11401	Punto M150/6"	30	0.15	93.1	59	335.16
11851	Punto M150/6" P	30	0.15	93.1	59	335.16
11411	Punto M150/6" T	30	0.15	93.1	59	335.16
11881	Punto M150/6" PIR	30	0.15	93.1	59	335.16
11421	Punto M150/6" A	30	0.15	93.1	59	335.16
11856	Punto M150/6" A P	30	0.15	93.1	59	335.16
11431	Punto M150/6" A T	30	0.15	93.1	59	335.16
11693	Punto M150/6" T HCS	30	0.15	93.1	59	335.16
11697	Punto M150/6" A T HCS	30	0.15	93.1	59	335.16

#### **Product Accessories**

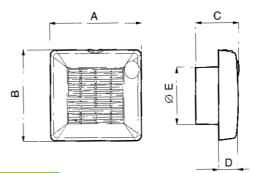
Code	Model	For Model
22131	Punto Window Kit 100/4	11221-11231-11613-11646-11223-11683
22133	Punto Window Kit 150/6	11421-11431-11697-11856
22154	Punto Gasket 100/4	11201-11211-11603-11681-11221-11231-11613-11683
22156	Punto Gasket 150/6	11401-11411-11693-11881-11421-11697
22150	12V Transformer	All 12 V models
22151	12V Transformer <b>T</b>	All 12 V models
22152	12V Transformer P	All 12 V models
22157	12V Transformer T HCS	All 12 V models



#### Dimensions (mm)

	Α	В	С	D	E	
100 / 4"	159	160	100	47	99	
150 / 6"	214	215	117	47	156	

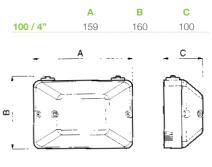
Wall or ceiling mounted fans for intermittent ventilation of toilets (8 l/s), bathrooms (15 l/s), utility rooms (40 l/s) or kitchens (60 l/s).



#### **Product Code Terminology**

Pullcord
Timer
Auto Shutter
LongLife
Passive Infrared
Humidity Control System
Inbuilt (Recessed)
Reversible
Metal
ERP Compliant
Quiet
Dual Speed
Timer Programable
Energy Saving
Self-Extinguishing Plastic
12V Low Voltage Fan

#### **12 V Power Supply**





- Mixed flow fan with low decibel rating
- Straightening vanes to improve airflow
- Wall installations only
- Butterfly backdraught shutter
- IP45 Rated

#### **Technical Details**

Code	Model	Watts	Amps	l/s	Pa	m³/hr
11313	Punto Evo Flexo MEX 100/4" LL	9	0.052	25	39.23	90
11314	Punto Evo Flexo MEX 100/4" LLT	9	0.052	25	39.23	90

## **Punto Evo**

- Mixed flow fan with low decibel rating
- Straightening vanes to improve airflow
- Butterfly backdraught shutter
- IP45 Rated

#### **Technical Details**

Code	Model	Watts min-max	Amps min-max	l/s min-max	Pa min-max	m <sup>3</sup> /hr min-max
11260	Punto Evo ME 100/4" LL	5-9	0.039-0.052	18.1-26.4	24.52-46.09	65.16-95.04
11264	Punto Evo ME 100/4" T LL	5-9	0.039-0.052	18.1-26.4	24.52-46.09	65.16-95.04
11261	Punto Evo ME 100/4" TP LL	5-9	0.039-0.052	18.1-26.4	24.52-46.09	65.16-95.04
11262	Punto Evo ME 100/4" T LL HCS	5-9	0.039-0.052	18.1-26.4	24.52-46.09	65.16-95.04
11263	Punto Evo ME 100/4" LL PIR	5-9	0.039-0.052	18.1-26.4	24.52-46.09	65.16-95.04

## **Punto Evo** Gold



- · Mixed flow fan with low decibel rating
- Straightening vanes to improve airflow
- Butterfly backdraught shutter
- IP45 Rated

#### **Technical Details**

Code	Model	Watts min-max	Amps min-max	l/s min-max	Pa min-max	m³/hr min-max
11306	Punto Evo ME 100/4" Gold	5-9	0.039-0.052	18.1-26.4	24.52-46.09	65.16-95.04
11316	Punto Evo ME 100/4" T Gold	5-9	0.039-0.052	18.1-26.4	24.52-46.09	65.16-95.04
11307	Punto Evo ME 100/4" Rose Gold	5-9	0.039-0.052	18.1-26.4	24.52-46.09	65.16-95.04
11317	Punto Evo ME 100/4" T Rose Gold	5-9	0.039-0.052	18.1-26.4	24.52-46.09	65.16-95.04
11308	Punto Evo ME 100/4" Black Gold	5-9	0.039-0.052	18.1-26.4	24.52-46.09	65.16-95.04
11318	Punto Evo ME 100/4" T Black Gold	5-9	0.039-0.052	18.1-26.4	24.52-46.09	65.16-95.04
11309	Punto Evo ME 100/4" White Gold	5-9	0.039-0.052	18.1-26.4	24.52-46.09	65.16-95.04
11319	Punto Evo ME 100/4" T White Gold	5-9	0.039-0.052	18.1-26.4	24.52-46.09	65.16-95.04

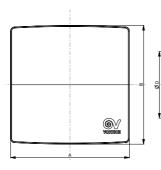


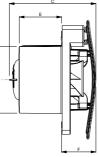
#### **Dimensions** (mm)

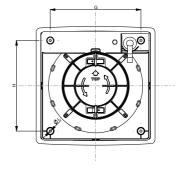
Model	Evo	Evo Gold	Evo Flexo	
Α	173	173	173	
В	173	173	73	
C	126	126	126	
D	98	98	98	
E	61.5	61.5	61.5	
F	50	50	50	
G	132	132	132	
H	132	132	132	
L	3.5	3.5	3.5	
Kg	0.6	0.6	0.6	

Wall or ceiling mounted fans for intermittent ventilation of toilets (8 l/s), bathrooms

(15 l/s), utility rooms (40 l/s) or kitchens (60 l/s).







#### Product Code Terminology

	Pullcord
	Timer
A	Auto Shutter
LL	LongLife
PIR	Passive Infrared
HCS	Humidity Control System
	Inbuilt (Recessed)
R	Reversible
M	Metal
	ERP Compliant
Q	Quiet
D	Dual Speed
ТР	Timer Programable
ES	Energy Saving
VO	Self-Extinguishing Plastic
12V	12V Low Voltage Fan

## **Punto** Filo

Wall or ceiling mounted fans for intermittent ventilation of toilets (8 l/s), bathrooms (15 l/s), utility rooms (40 l/s) or kitchens (60 l/s).





- Axial fan with ultra slim front grille
- Butterfly backdraught shutter
- IPX4 Rated

Code	Model	Watts	Amps	l/s	Pa	m³/hr
11123	Filo MF 100/4"	15	0.09	24	29	86.4
11127	Filo MF 100/4" T	15	0.09	24	29	86.4
11139	Filo MF 100/4" T HCS	15	0.09	24	29	86.4
11185	Filo MF 100/4" PIR	15	0.09	24	29	86.4
11125	Filo MF 150/6"	28	0.15	93	59	334.8
11129	Filo MF 150/6" T	28	0.15	93	59	334.8
11176	Filo MF 150/6" T HCS	28	0.15	93	59	334.8

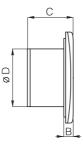
#### **Product Accessories**

Code	Model	For Model
22162	Filo Gasket 100/4	11123-11127-11139-11185
22164	Filo Gasket 150/6	11125-11129-11176

#### **Dimensions** (mm)

	Α	в	С	D	KG	
100 / 4"	159	17	77	98	0.51	
150 / 6"	214	17	96	156	0.97	





Product Code Terminology			
Р	Pullcord		
	Timer		
Α	Auto Shutter		
LL	LongLife		
PIR	Passive Infrared		
HCS	Humidity Control System		
	Inbuilt (Recessed)		
R	Reversible		
Μ	Metal		
E Q	ERP Compliant		
	Quiet		
D	Dual Speed		
TP	Timer Programable		
ES	Energy Saving		
V0	Self-Extinguishing Plastic		
12V	12V Low Voltage Fan		



## **Punto** Ghost



- Axial in line fan
- IPX4 Rated

Punto In-Line axial fans are suitable for ducted installations.

#### **Technical Details**

Code	Model	Watts	Amps	l/s	Pa	m³/hr
11100	Ghost MG 100/4" LL	18	0.10	22.2	25	79.92
11101	Ghost MG 100/4" T LL	18	0.10	22.2	25	79.92
11104	Ghost MG 150/6" LL	30	0.18	88.9	69	320.04
11105	GhostMG 150/6" T LL	30	0.18	88.9	69	320.04

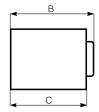
#### **Product Accessories**

Code	Model	For Model
22140	Grille Kit for Ghost 100/4	11100-11101
22142	Grille Kit for Ghost 150/6	11104-11105
22259	Mounting Foot 100/4	11100-11101
22261	Mounting Foot 150/6	11104-11105

#### Dimensions (mm)

	Α	В	С
100 / 4" LL	99	92	100
100 / 4" LL T	99	96.5	117
150 / 6" LL	155	110	
150 / 6" LL T	155	110	





- Axial fan with low power consumption and stylish front grille
- Wall installations only
- Butterfly backdraught shutter
- IPX4 Rated

#### **Technical Details**

**Punto** 

Four

Code	Model	Watts	Amps	l/s	Ра	m³/hr
11145	Punto Four MFO 100/4"	15	0.09	24	29	86.4
11146	Punto Four MFO 100/4" T	15	0.09	24	29	86.4

## Record

Wall mounted fans for intermittent ventilation of bathrooms, toilets, kitchens or utility rooms. Only for 'through the wall ventilation'.



- Axial rectangular fan
- Wall installations only
- IP20 Rated

#### **Technical Details**

Code	Model	Watts	Amps	l/s	Pa	m³/hr
11630	Record M10/4" T	16	0.09	23.6	41	84.96

# Product Code TerminologyPPullcordTTimerAAuto ShutterLLLongLifePIRPassive InfraredHCSHumidity Control SystemIInbuilt (Recessed)RReversibleMMetalEERP CompliantQQuietDDual SpeedTPTimer ProgramableESEnergy SavingV0Self-Extinguishing Plastic12VL2V Low Voltage Fan



## Domestic Centrifugal Ventilation

Quadro Fan Range	134
Ariett Fan Range	138
Angol & Axial K Fans	139





## Quadro



- Centrifugal fan with surface and recessed options and stylish front grille
- Butterfly backdraught shutter
- IPX4 Rated

#### **Technical Details**

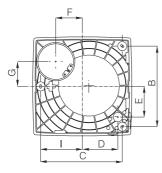
Code	Model	Watts min-max	Amps min-max	l/s min-max	Pa min-max	m <sup>3</sup> /hr min-max
11936	Quadro Micro 100	20-28	0.10-0.13	18-25	157-216	64.8-90
11940	Quadro Micro 100 T	20-28	0.10-0.13	18-25	157-216	64.8-90
11945	Quadro Micro 100 T HCS	20-28	0.10-0.13	18-25	157-216	64.8-90
12017	Quadro Micro 100	20-27	0.12-0.15	21-31	196-245	75.6-111.6
12018	Quadro Micro 100 I T	20-27	0.12-0.15	21-31	196-245	75.6-111.6
12065	Quadro Micro 100 I T HCS	20-27	0.12-0.15	21-31	196-245	75.6-111.6
12220	Quadro Super	50-105	0.36-0.50	39-74	226-490	140.4-266.4
12221	Quadro Super T	50-105	0.36-0.50	39-74	226-490	140.4-266.4
12222	Quadro Super T HCS	50-105	0.36-0.50	39-74	226-490	140.4-266.4
12223	Quadro Super I	50-115	0.36-0.50	38-79	196-476	136.8-284.4
12224	Quadro Super I T	50-115	0.36-0.50	38-79	196-476	136.8-284.4

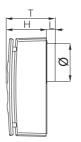
#### **Product Accessories**


Code	Model	For Model
22491	Quadro Micro Ceiling Kit	12017-12018-12065
22493	Quadro Super Ceiling Kit	12223, 12224

#### Dimensions (mm)

	Α	В	С	1	Е	D	G	F	L.	н	т	ø	KG	
MICRO 100	239	195	197	100	74	85	60	64	20	97	117	92.5/97	1.80	
SUPER	290	236	239	125	92	108	81	87	20	144	164	92.5/97	3.77	







# Next Day Delivery Across Ireland\*



#### 353 (1) 467 8301 | sales@atc.ie | @atc.ie

\*For orders placed by 2.30pm

## Quadro Evo

Centrifugal fans for residential use, available in versions for wall / ceiling mounting or recessed installation, compliant with DIN 18017-3 standard, which specifies particular requirements in terms of performance and fire resistance. Ultra low noise emission levels and high degree of water ingress protection (IP45). Fan Centers and Casings purchased seperately.



#### **Technical Details**

Code	Model	Watts	Amps	Max Airflow m³/h	l/s	Max Pressure mmH <sub>2</sub> O	Pa	Max
11522	QE 100 LL	26	0.17	100	27.8	36	353	50
11527	QE 100 LL T	26	0.17	100	27.8	36	353	50
11533	QE 100 LL TP	26	0.17	100	27.8	36	353	50
11538	QE 100 LL TP HCS	26	0.17	100	27.8	36	353	50
11545	QE 100 LL T PIR	26	0.17	100	27.8	36	353	50
11524	QE 100/60 LL	26	0.17	100	27.8	36	353	50
11531	QE 100/60 LL T	26	0.17	100	27.8	36	353	50
11535	QE 100/60 LL TP	26	0.17	100	27.8	36	353	50
11542	QE 100/60 LL TP HCS	26	0.17	100	27.8	36	353	50
11547	QE 100/60 LL T PIR	26	0.17	100	27.8	36	353	50

#### **Dimensions** (mm)

	Α	В	С	D	E	F	G	н
Surface Version	262	262	123	73	73	79	71.5	76
Recessed Version	262	262	114.5	80	73	79	71.5	90













#### Cases

Code	Surface Version	Description
11561		Basic case for surface (wall/ceiling) installation,
		made of ABS plastic. Spigot made of ABS plastic
		with integrated backdraught shutter.
11563		Basic case for surface (wall/ceiling) installation,
		made of ABS plastic. Spigot made of Stainless Steel
		with integrated K90 backdraught shutter.
Code	Recessed Version	Basic case for recessed installation, made of ABS
11560		plastic with Spigott made of ABS with integrated
		backdraught shutter.
Code		Basic case for recessed installation, made of ABS plastic
11562		with Stainless steel spigot, integrating a K90 fireproof
		valve and backdraught shutter.
Code		Fireproof K90 casing for recessed installation and rear
11564		discharge. Stainless steel spigot, with integrated
		K90 fireproof valve and backdraught shutter.

#### Product Code Terminology

P	Pullcord
	Timer
A	Auto Shutter
LL	LongLife
PIR	Passive Infrared
HCS	Humidity Control System
	Inbuilt (Recessed)
R	Reversible
Μ	Metal
	ERP Compliant
Q	Quiet
D	Dual Speed
TP	Timer Programable
ES	Energy Saving
VO	Self-Extinguishing Plastic
12V	12V Low Voltage Fan

## Ariett

The Ariett standard and long life wall or ceiling mounted centrifugal fans are ideal for intermittent or continuous ventilation of bathrooms, toilets or kitchens. This range is available with standard or long life motors (30,000 hours).

- Centrifugal fan with surface
   and recessed options
- IPX4 Rated

#### Technical Details (Surface Fans)

Code	Model	Watts	Amps	l/s	Pa	m³/hr
11976	Ariett T	18	0.14	19.4	118	69.84
11965	Ariett LL	18	0.14	19.4	118	69.84
11966	Ariett LL T	18	0.14	19.4	118	69.84

#### Technical Details (Recessed Fans)

Code	Model	Watts	Amps	l/s	Pa	m³/hr
12012	Ariett	19	0.13	19.4 a -22.2 b	108	69.84-79.92
12013	Ariett I T	19	0.13	19.4 a-22.2 b	108	69.84-79.92
				Rear (a) or Side outlet (b	)	

## Ariett Habitat

- Centrifugal
- IPX4 Rated

#### **Technical Details**

Code	Model	Watts	Amps	l/s	Pa	m3/hr
12000	Ariett Habitat15/30 LL	5-8	0.02-0.04	5.6-11.9	78-98	20.16-42.84
12001	Ariett Habitat 20/75 LL	6-25	0.03-0.17	7.5-23.6	78-118	27-84.96

#### **Product Accessories**

Code	Model
G2R2SNI230(AC)S	8-Pin Relay
P2RFZ08	8 Pin Relay Base

Note: The Ariett Habitat fan must be installed with the following items: G2RSNI230AC(S) 8 pin Relay and P2RFZ08 relay base. Please contact technical@atc.ie for more details.



## Angol and Axial K

The Axial K in-line fan is suitable for ducted installations through the ceiling via ceiling valves. Ideal for bathrooms, toilets or utility rooms in apartments, houses or commercial premises. Ideal for long duct applications up to 10m.



- Centrifugal in-line fan
- IPX4 Rated

#### **Technical Details**

Code	Model	Watts	Amps	l/s	Pa	m³/hr
110904	Axial K	27	0.13	37.5	167	135
10204	Angol K	35	0.12-0.16	23.9-38.9	132-157	86-140
10205	Angol K <mark>R</mark>	18	0.15	16.7	41	60
10206	Angol K <b>R T</b>	18	0.15	16.7	41	60

#### **Product Code Terminology**

LL	LongLife
	Inbuilt (Recessed)
R	Reversible
	Tri (Three-Phase)



Vario Window / Wall Fans	142
Lineo Fans Range	144
CA In Line Fans Range	148
Nordik Ceiling Sweep Fan	150
Gordon Wall Mounted Oscillating Fan	150
Controllers & Environmental Sensors	151









- Axial reversible supply and extract fan
   (Pullcord versions extract only)
- Sensors available see page 151
- IPX4 Rated

The Vario range of window / wall fans provide intermittent ventilation for shops, cafes, restaurants, pubs, gyms, sports clubs, schools, offices and much more. This is a versatile and popular range of fans for through the wall / window applications. The standard range is fitted with bush bearing motors for regular intermittent operations.

#### **Technical Details**

Code	Model	Watts min-max	Amps min-max	I/s Extract - Intake	m <sup>3</sup> /hr Extract - Intake
12611	Vario 150/6" P	18	0.10	65.3	235.1
12612	Vario 150/6" A R	25	0.11	65.3 /41.7	235-150
12613	Vario 150/6" A R I	25	0.11	61.1/36.	220-130
12614	Vario 150/6" P-LL-S	32	0.16	105.6	380
12615	Vario 150/6" A R-LL-S	35	0.17	105.6/59.7	380-215
12616	Vario 150/6" A R I-LL-S	35	0.17	97.2/55.6	350-200
12451	Vario 230/9" P	22	0.10	133	479
12452	Vario 230/9" A R	26	0.13	133 /86	748-310
12453	Vario 230/9" A R I	26	0.13	125/83.3	450
12454	Vario 230/9" P-LL-S	32-38	0.18	194.4	700
12455	Vario 230/9" A R-LL-S	35-40	0.19	194.4/102.8	700-370
12456	Vario 230/9" A R I-LL-S	35-40	0.19	188.9/97.2	680-350
12412	Vario 300/12" <b>A R</b>	45	0.21	292/194.4	1051-700
12413	Vario 300/12" A R I	45	0.21	333.3/236.1	1200-850
12415	Vario 300/12" <b>A R-LL-S</b>	75-90	0.41	458.3/255.6	1650-920
12416	Vario 300/12" A R I-LL-S	75-90	0.41	486.1/277.7	1750-1000

#### **Product Accessories\***

Code	Model	For Model
46516	Flexible Duct,10m, 175mm dia	6" Varios
46526	Flexible Duct,10m, 250mm dia	9" Varios
46265	Flexible Duct,10m, 305mm dia	12" Varios
46617	Wall Liner (Galv) - 150/6", 275mm, 187mm dia	
46618	Wall Liner (Galv) - 230/9", 275mm, 259mm dia	
46619	Wall Liner (Galv) - 300/12", 275mm, 326mm dia	
13018	Extension Rods Kit MU**	
13001	Roof Cowl Kit TE 150/6"	
13002	Roof Cowl Kit TE 230/9"	
13003	Roof Cowl Kit TE 300/12"	
13015	Deep Wall Kit ML 150/6"	
13016	Deep Wall Kit ML 230/9"	



#### Product Accessories Continued

Code	Model
13017	Deep Wall Kit ML 300/12"
13012	Flush Mount Panel/Ceiling Kit SO 150/6"/230/9"
13014	Flush Mount Panel/Ceiling Kit SO 300/12"
13027	Spigot Plate Kit TC 150/6"
13028	Spigot Plate Kit TC 230/9"
13029	Spigot Plate Kit TC 300/12"
12943	CR5 5 Speed Controller, reversible**
20125	Vario CO <sub>2</sub> Sensor

\*Non stock items, contact sales for lead time

\*\* Stock item

#### **Dimensions** (mm)

#### Window and wall, standard and longlife fans

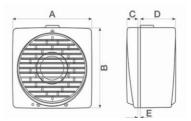
Α	В	С	D	E Min/Max	Window/Wall	Kg
215	218	31	97.5	2/38	185-190	2.07
294	297	31	130	2/38	257-262	3.45
390	390	31	147	2/38	324-329	6.13

#### Built-in, standard and longlife fans

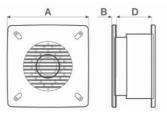
Α	в	С	D	Hole Through Wall (Min)	Kg
300	9.5	10.5	135	260-265	2.52
400	10	11	180	335-340	3.45
495	10.5	11.5	210	435-440	7.2

Product	Codel	0.011
	0000	

ared
ontrol System
essed)
iant
ramable
ing
uishing Plastic
ltage Fan



#### Window and Wall Fans



**Built-In Fans** 



The Lineo mixed flow in-line fans are ideal for duct mounted ventilation systems requiring high pressure, good air flow and low noise levels. These fans are silent running and have compact overall dimensions. The fans are two speed and are available with adjustable timer. The Lineo range is splash proof IPX4, double insulated and eco-friendly.

Technical Details						
Code	Model	Watts	Amps	l/s	Pa	m³/hr
		min-max	min-max	min-max	min-max	min-max
17144	Lineo 100	20-23	0.09-0.11	50-70.8	127.5-161.9	180-254.8
17185	Lineo 100 T	20-23	0.09-0.11	50-70.8	127.5-161.9	180-254.8
17143	Lineo 100 Q	12-15	0.05-0.9	43.1-55.6	63.8-73.6	155.1-200.1
17184	Lineo 100 Q T	12-15	0.05-0.9	43.1-55.6	63.8-73.6	155.1-200.1
17146	Lineo 150	40-58	0.18-0.26	106.9-152.8	206-264.9	384.84-550
17187	Lineo 150 T	40-58	0.18-0.26	106.9-152.8	206-264.9	384.8-550
17180	Lineo 200	80-110	0.34-0.49	226.4-315.3	210.9-294.2	815-1135
17177	Lineo 200 T	80-110	0.34-0.49	226.4-315.3	210.9-294.2	815-1135
17181	Lineo 250	90-145	0.41-0.63	201-400	136.5-364.8	723.6-1440
17197	Lineo 250 Q T	85-110	0.40-0.50	200-275	333.5-519.9	720-990
17182	Lineo 315	190-360	1.14-1.60	442-719	265.8-543.3	1591.2-2588.4





- Mixed flow in-line fan
- Co-moulded shell for easy removal during maintenance
- Flow driver and straightening vanes to correct airflow
- · Low noise levels due to passive dampener
- 2 speed
- IP45 Rated

#### **Technical Details**

Code	Model	Watts min-max	Amps min-max	l/s min-max	Pa min-max	m³/hr min-max
17160	Lineo 100 Quiet	11-27	0.09-0.13	41.7-72.2	88.3-147.1	150.1-259.9
17190	Lineo 100 T Quiet	11-27	0.09-0.13	41.7-72.2	88.3-147.1	150.1-259.9
17162	Lineo 150 Quiet	24-50	0.14-0.22	70.8-141.7	103-210.9	254.8-510.1
17192	Lineo 150 T Quiet	24-50	0.14-0.22	70.8-141.7	103-210.9	254.8-510.1
17164	Lineo 200 Quiet	50-95	0.34-0.49	223.6-322.2	202-284.4	804.9-1159.9
17194	Lineo 200 T Quiet	50-95	0.34-0.49	223.6-322.2	202-284.4	804.9-1159.9
17165	Lineo 250 Quiet	95-150	0.42-0.65	266.7-430.6	198.1-339.3	960.12-1550
17166	Lineo 315 Quiet	215-360	0.95-1.55	575-802.8	300.1-525.7	2070-2890



#### **Lineo/Lineo Quiet Product Accessories**

Code	Model	For Model
12987	C5 0.5 5 Speed Controller	17143-17144-17145-17146-17160-17161-17162
12966	C1.5 Electronic Speed Controller 1.5A	17143-17144-17145-17146-17180-17181-
		17160-17161-17162-17164-17165
12967	C2.5 Electronic Speed Controller 2.5A	17182-17166
22483	Flush Mounting Kit SCB5 for C0.5	12987
22481	Flush Mounting Kit SCB for C1.5/C2.5	12966-12967
12992	C Temp - Temperature Controller	17143-17144-17145-17146-17180-17181-
		17182-17160-17161-17162-17164-17165-17166
12993	C Smoke - Air Quality Sensor	17143-17144-17145-17146-17180-17181-17182-
		17160-17161-17162
12994	C HCS - Humidity Sensor	17143-17144-17145-17146-17180-17181-17182-
		17160-17161-1716
12998	C PIR- PIR Sensor	17143-17144-17145-17146-17180-17181-17182
		-17160-17161-17162
12999	C Timer - Adjustable Over Run Timer	17143-17144-17145-17146-17180-17181-
		17182-17160-17161-17162

#### Product Code Terminology

Pullcord
Timer
Auto Shutter
LongLife
Passive Infrared
Humidity Control System
Inbuilt (Recessed)
Reversible
Metal
ERP Compliant
Quiet
Dual Speed
Timer Programable
Energy Saving
Self-Extinguishing Plastic
12V Low Voltage Fan

## Lineo ES

- Mixed flow in-line fan
- EC brushless motors
- Flexible install
- 2 speed
- 0 to 10 volts speed control signal
- IP45 Rated

#### **Technical Details**

Code	Model	Watts 2V/4V/8V/10V	Amps 2V/4V/8V/10V	l/s 2V/4V/8V/10V	<b>Pa</b> 2V/4V/8V/10V	m <sup>3</sup> /hr 2V/4V/8V/10V
17159	Lineo 100 ES	6.5	0.7	38.9	36.3	140.0
		8.7	0.9	48.6	59.8	175.0
		16	0.15	69.4	111.8	249.8
		20	0.20	84.7	258.9	304.9
17179	Lineo 150 ES	11	0.10	80.6	83.4	290.2
		17	0.16	102.8	135.3	370.1
		34	0.30	138.9	222.6	500.0
		55	0.50	163.9	433.5	590.0
17167	Lineo 200 ES	15.8	0.19	155.6	90.2	560.2
		25.7	0.28	194.4	141.2	699.8
		52.8	0.53	255.6	235.4	920.2
		90	0.80	305.6	342.4	1100.2
17168	Lineo 250 ES	20	0.17	209.7	107.9	754.9
		35	0.28	259.7	165.7	934.9
		75	0.61	343.1	283.4	1235.2
		126	1.00	409.7	396.2	1474.9
17169	Lineo 315 ES	45	0.37	393.1	143.2	1415.2
		75	0.63	483.3	214.8	1739.9
		170	1.32	644.4	378.6	2319.8
		230	1.75	729.2	412.7	2625.1



## **Lineo** Quiet ES

- Mixed flow in-line fan with EC brushless motor
- Co-moulded shell for easy removal during maintenance
- Flow driver and straightening vanes to correct airflow
- Low noise levels due to passive dampener
- 0 to 10 volts speed control signal
- 2 speed
- IP45 Rated

#### **Technical Details**

Code	Model	Watts 2V/4V/8V/10V	Amps 2V/4V/8V/10V	l/s 2V/4V/8V/10V	Pa 2V/4V/8V/10V	m <sup>3</sup> /hr 2V/4V/8V/10V
17170	Lineo 100 Quiet ES	6.2	0.09	37.5	34.3	135
		8.3	0.12	48.6	56.9	175.0
		14.7	0.18	69.4	111.8	249.8
		23	0.26	83.3	243.2	299.9
17172	Lineo 150 Quiet ES	7.7	0.11	69.4	45.1	249.8
		10.6	0.14	84.7	73.6	304.9
		20	0.24	119.4	107.9	429.8
		31	0.34	143.1	237.3	515.2
17174	Lineo 200 Quiet ES	15.2	0.18	158.3	84.3	569.9
		25.3	0.27	200	136.3	720
		52.4	0.52	262.5	224.6	945
		88	0.78	318.1	329.5	1145.2
17175	Lineo 250 Quiet ES	20	0.19	208.3	99.1	749.9
		35	0.28	261.1	153	940.0
		75	0.60	347.2	260.9	1249.9
		125	0.97	412.4	367.8	1484.6
17176	Lineo 315 Quiet ES	42	0.31	388.9	126.5	1400.0
		72	0.51	480.6	191.2	1730.2
		155	1.10	638.9	331.5	2300.0
		220	1.52	730.6	379.5	2630.2

#### Lineo ES /Lineo Quiet ES Product Accessories

Code	Model	For Model
12828	POT 0-10 V Potentiometer	Suitable For All ES Models
12826	POT-IT 0-10 V Potentiometer	Suitable For All ES Models
22461	503 Recessed Mounting Box	Suitable For All ES Models
12992	C Temp -Temperature Controller	Suitable For All ES Models
12993	C Smoke - Air Quality Sensor	Suitable For All ES Models
12994	C HCS - Humidity Sensor	Suitable For All ES Models
12998	C PIR - PIR Sensor	Suitable For All ES Models
12999	C Timer - Adjustable Over Run Timer	Suitable For All ES Models

## CA MD E



- Centrifugal in-line metal fan
- Backward curved impellers
- 3 speed
- Mounting brackets included
- IP44 Rated

The CA wall external D centrifugal duct fans, for outdoor applications. These fans are manufactured with a steel housing and painted with a polyester paint for long life in all weather conditions. These fans are ideal for ducted installations, have IP44/IPX4 protection, and are designed for domestic and commercial applications.

#### **Technical Details**

Code	Model	Watts min-max	Amps min-max	l/s min-max	Pa min-max	m³/hr min-max
16150	CA 100 MD	26-85	0.22-0.40	45-93	195-381	162-334.8
16163	CA 150 MD E	26-85	0.22-0.38	63-148	121-435	226.8-532.8
16165	CA 200 MD E	39-89	0.35-0.43	114-215	353-441	410.4-774
16166	CA 250 MD E	50-120	0.47-0.53	150-280	330-537	540-1008
16167	CA 315 MD E	50-120	0.47-0.53	158-281	353-544	568.8-1011.6

## CA MD E Roof

- Centrifugal in-line metal fan
- · Backward curved impellers
- 3 speed
- IP44 Rated

#### **Technical Details**

Code	Model	Watts min-max	Amps min-max	l/s min-max	Pa min-max	m3/hr min-max
16140	CA 100 MD E RF	12-50	0.13-0.23	26-73	272-389	93.6-262.8
16183	CA 150 MD E RF	33-85	0.33-0.39	63-136	307-432	226.8-489.6
16185	CA 200 MD E RF	33-95	0.33-0.42	86-194	313-440	309.6-698.4
16186	CA 250 MD E RF	48-130	0.47-0.57	106-236	384-552	381.6-849.6
16187	CA 315 MD E RF	48-130	0.48-0.57	102-240	368-573	367.2-864

#### **Product Code Terminology**

P	Pullcord	М	Metal
	Timer		ERP Compliant
A	Auto Shutter	Q	Quiet
LL	LongLife	D	Dual Speed
PIR	Passive Infrared	TP	Timer Programable
HCS	Humidity Control System	ES	Energy Saving
	Inbuilt (Recessed)	V0	Self-Extinguishing Plastic
R	Reversible	12V	12V Low Voltage Fan



# CA VO E



- Centrifugal in-line self extinguishing
   V0 plastic fan
- Backward curved impellers
- 3 speed
- Mounting brackets included
- IP44/IPX4 Rated

#### **Technical Details**

Code	Model	Watts	Amps	l/s	Pa	m3/hr
		min-max	min-max	min-max	min-max	min-max
16008	CA 100 V0 D	14-50	0.14-0.22	24-69	269-366	86.4-248.4
16028	CA 150 V0 D	14-52	0.14-0.22	41-128	83-312	147.6-460.8
16038	CA 200 V0 E	39-90	0.35-0.40	107-215	241-414	385.2-774
16039	CA 250 V0 E	45-90	0.37-0.40	145-237	218-373	522-853.2
16041	CA 315 V0 E	48-120	0.48-0.54	146-305	270-554	525.6-1098

#### **CA Range Product Accessories**

Code	Model	For Model
12891	Trio D Controller	For all models
12971	SCNRB Built In Controller	All Models
22481	Flush Mounting Kit SCB for C1.5/C2.5	for C1.5 and C2.5
22750	CA-G 100 Protection Grille	100 models
22760	CA-G 150 Protection Grille	150 models
22765	CA-G 200 Protection Grille	200 models
22770	CA-G 250 Protection Grille	250 models
22775	CA-G 315 Protection Grille	315 models
22551	Backdraught Shutter 100Ø	100 models
22562	Backdraught Shutter 150Ø	150 models
22566	Backdraught Shutter 200Ø	200 models
22571	Backdraught Shutter 250Ø	250 models
22576	Backdraught Shutter 315Ø	315 models

### **CA WE D** External

- Centrifugal external wall fan
- Backward curved impellers
- 2 speed
- IPX5 Rated

#### **Technical Details**

Code	Model	Watts	Amps	l/s	Pa	m3/hr
		min-max	min-max	min-max	min-max	min-max
16091	CA 100 WE D	12-50	0.13-0.23	18-70	180-379	64.8-252
16087	CA 150 WE D E	38-100	0.36-0.44	59-173	267-446	212.4-622.8
16089	CA 200 WE D E	38-100	0.36-0.44	60-188	244-434	216-676.8

## **Nordik** Ceiling Sweep Fan

Ceiling sweep fan

• IP20

Nordik International Plus Range. Simple modern design that is suitable for any type of room or application. The model 160/60" is especially suitable for heat recirculation in industrial and commercial applications.

#### **Technical Details**

Code	Model	Watts	Amps	No Blades	Diameter
61701	Nordik Int Plus 1 90/36	70	0.32	3	900mm / 36"
61711	Nordik Int Plus 1 120/48	70	0.33	3	1200mm / 48"
61721	Nordik Int Plus 1 140/56	70	0.33	3	1400mm / 56"
61731	Nordik Int Plus 1 160/60	70	0.33	3	1600mm / 60"

#### **Product Accessories**

Code	Model	For Model
12955	5 Position Speed Controller	61701-61711-61721-61731
12967	C2.5 Electronic Speed Controller	61701-61711-61721-61731
22483	Recess kit for 12995	12955
22033	Down Rod W 250mm long	61701-61711-61721-61731
22051	Down Rod W 500mm long	61701-61711-61721-61731
22074	Down Rod W 750mm long	61701-61711-61721-61731
22077	Down Rod W 1000mm long	61701-61711-61721-61731

## Gordon Fan



- Wall Mounted Oscillating Fan
- Remote Control
- 3 Speeds

#### **Technical Details**

Code	Model	Watts	Amps	m³/h
60643	Gordon W 30/12" ET	35	0.18	2400



## **Controllers and Environmental Sensors**

#### **Speed Controllers**

Code	Vario Speed Controller	Box Qty	
12943	CR5, 5 Speed Controller, On/Off. Reversible. Can be used to regulate more than one fan. Maximum load 100w Only suitable for Vario Range	6	12943: 5 Speed Controller
Code	CA/Lineo Electronic Speed Controllers	Box Qty	
12966	Electronic Speed Controller 1.5A For Models 100 Q V0 To 200 V0 Inclusive	6	• 01
12967	Electronic Speed Controller 2.5A For Models 250 V0 And 315 V0	6	-
MSC1.5	Electronic Speed Controller 1.5A	1	S
MSC3	Electronic Speed Controller 3A	1	12966.
MSC5	Electronic Speed Controller 5A	1	

#### **Environmental Sensors**

Code	Sensors For Vario & Lineo Range Fans	Box Qty	у
12994	Humidity Sensor Measures ambient relative humidity (R.H.), and starts the fan when the R.H. exceeds 65%. The sensor can also be wired to allow the unit to be switched on when the R.H. is below 65%, and incorporates an over-run timer (adjustable between 3 and 20 minutes).	1	
12998	<b>PIR-Movement Detector,</b> Detects the presence of a moving body within its sensor range, and starts the fan automatically. The built-in over-run timer can be adjusted between 3 and 20mins	1	
12999	Timer Adjustable overrun timer (adjustable between 3-20 mins).	1	
12992	Temperature Measures ambient room temperature, and starts the fan when the temperature exceeds the present value. Once the temperature drops below the present value (adjustable between 10° and 40°C), the unit will over-run for between 3 and 20 minutes (dependent on setting).	1	



Vorticel A-E Range	153
Table of Air Changes by Room Type	156





# Vorticel A-E Range

- Plate axial medium pressure axial fan
  - Direct or ducted extraction
  - IP54 Rated

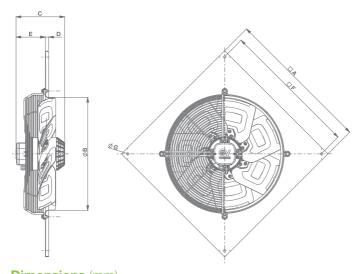
#### **Technical Details**

Code	Model	Watts	Amps	m³/hr	Pa
Single phase					
42207	A-E 252 M	95	0.41	1365	177
42208	A-E 254 M	38	0.17	764	61
42216	A-E 304 M	81	0.35	1563	130
42258	A-E 354 M	170	0.75	2960	100
42260	A-E 404 M	300	1.33	4310	132
42307	A-E 454 M	270	1.19	5250	127
42316	A-E 504 M	482	2.12	6639	186
42337	A-E 506 M	290	1.27	4805	152
42356	A-E 566 M	350	1.60	6715	134
Three phase					
42357	A-E 254 T	50	0.22	785	134
42227	A-E 304 T	79	0.22	1696	129
42259	A-E 354 T	166	0.35	2980	115
42261	A-E 404 T	318	0.65	3832	246
42308	A-E 454 T	370	0.73	5187	155
42327	A-E 504 T	485	1.12	6966	128
42346	A-E 506 T	250	0.79	5040	96
42336	A-E 564 T	925	1.71	9255	285
42366	A-E 566 T	480	1.06	8050	175
42347	A-E 636 T	522	1.10	9502	154

#### **Product Accessories\***

Code	Model	For Model
52151	DPU Spacer Panel 250	42207-42208-42357
52251	DPU Spacer Panel 300	42216-42227
52351	DPU Spacer Panel 350	42258-42259
52451	DPU Spacer Panel 400	42260-42261
50150	PGR 250 Gravity Grille	42207-42208-42357
50250	PGR 300 Gravity Grille	42216-42227
50350	PGR 350 Gravity Grille	42258-42259
50450	PGR 400 Gravity Grille	42260-42261
50550	PGR 450/500 Gravity Grille	42307-42316-42337-42308-42327-42346
51150	TRA 250 Protection Grille	42207-42208-42357
51250	TRA 300 Protection Grille	42216-42227
51350	TRA 350 Protection Grille	42258-42259
51450	TRA 400 Protection Grille	42260-42261
51550	TRA 450/500 Protection Grille	42307-42316-42337-42308-42327-42346

\*Non stock items, contact sales for lead time



Dimensions (mm)								
	Α	в	С	D	E	F	G	F
A-E 252 M	320	264	149	10	82	280	8	2.1
A-E 254 M	320	264	149	10	82	280	8	2.1
A-E 254 T	320	264	149	10	82	280	8	2.5
A-E 304 M	380	216	151	10	84	330	8	3.0
A-E 304 T	380	316	151	10	84	330	8	3.4
A-E 354 M	450	359	155	10	43	380	8	4.0
A-E 354 T	450	359	155	10	43	380	8	4.0
A-E 404 M	450	406	200	15	75	430	12	6.1
A-E 404 T	510	406	207	15	67	430	12	6.3
A-E 454 M	630	455	200	15	60	530	12	6.3
A-E 454 T	630	455	207	15	67	530	12	6.3
A-E 504 M	630	507	218	15	72	530	11	13.2
A-E 504 T	630	507	198	15	52	530	11	11.1
A-E506 M	630	507	218	15	72	530	11	13.2
A-E 506 T	630	507	198	15	52	530	11	11.1
A-E 564 T	725	563	218	15	67	675	11	14.8
A-E 566 M	725	563	218	15	67	675	11	14.8
A-E 566 T	725	563	218	15	67	675	11	14.8
A-E 636 T	805	638	218	15	68	750	11	15.8

RETURN TO INDEX

ELD.

1

17

1.

1

-

f

### Table of air changes per type of room

Suggested No. of Air Changes Per Hour		Air Changes per hour
Residential Homes	Bathrooms	6-10
	Bedrooms	2-4
	Cellars	3-10
	Kitchens - Domestic	10-20
	Living Rooms	3-6
	Utility Rooms	15-20
Offices	Canteens	8-12
	Conference Rooms	8-12
	Entrance Halls and Corridors	3-5
	Offices	6-10
	Toilets	6-10
Public Buildings	Assembly Rooms	4-10
ubic buildings	Churches	1-3
	Cinemas and Theatres	6-15
	Dental Surgeries	12-15
	Lavatories	6-15
	Lecture Theatres	6-10
		3-5
	Libraries	4-7
	Schoolrooms	
Bars, Restaurants, Dance Halls	Banquet Halls	10-15
	Club Rooms	12-14
	Hotel Bars	6-10
	Public House Bars	8-12
	Restaurants	8-15
	Dance Halls	12-14
Shops and Stores	Bakeries	20-30
	Banks/Building Societies	4-8
	Cafés and Coffee Bars	10-15
	Hairdressing Salons	10-15
	Laundries	10-30
	Shops and Stores	8-15
ports Facilities	Billiard Rooms	6-8
	Changing Rooms	6-10
	Gymnasiums	6-8
	Shower Rooms	15-20
	Squash Courts	4-6
ndustrial Premises	Boiler Rooms	15-30
	Compressor Rooms	10-20
	Dairies	8-10
	Electroplating Shop	10-12
	Engine Rooms	15-30
	Factories and Workshops	6-10
	Foundries	15-30
	Glasshouses	45-60
	Kitchens - Commercial	30 minimum
	Laboratories	4-15
	Mushroom Houses	6-10
	Photo & X-ray Darkroom	10-15
	Recording Studios Control Rooms	15-25
	Recording Studios	10-12
	Stores and Warehouses	3-6

N.B. If smoking is allowed within the room, then it would be necessary to increase the number of suggested air changes above by 50%. Local regulations should always take precedence over the above suggested air change rates.

### **Easi Vent Ducting**

Easi Vent Ducting & Accessories Rectangular	158
Easi Vent Ducting & Accessories Round	160
Easi Vent Ducting & Accessories Flexible	161
Wall Grilles	162
Ducting Accessories	163

# **Easi Vent** Ducting & Accessories

The choice of rectangular systems depends on the air volume and speed at which the air is being expelled. The higher the volume and speed, the bigger the duct needed. For extractor fans or low powered cooker hoods, use Easi Vent 100. For whole house central extract systems or high powered cooker hoods, use Easi Vent 204.

#### **Rectangular Ducting Specifications:**

	Easi Vent 100	Easi Vent 204	
Dimensions	110mm x 54mm	204mm x 60mm	
Flat Channel 1.5m Length	VKC240	VKC5628	
Flat Channel 2m Length	VKC297	VKC5629	-
Flat Channel Connector	VKC235	VKC5608	
Flat Channel Clip	VKC230	VKC5610	Э
45° Horizontal Bend	N/A	VKC5616	
90° Horizontal Bend	VKC238	VKC5605	
Flexible Bend Horizontal	VKC229	N/A	
45° Vertical Bend	N/A	VKC5617	
90° Vertical Bend	VKC239	VKC5612	1
Short Round to Rectangular Adaptor Male	VKC207	N/A	9



#### **Rectangular Ducting Specifications:**

	Easi Vent 100	Easi Vent 204
Dimensions	110mm x 54mm	204mm x 60mm
Short Round Rectangular	VKC241	VKC5613
Adaptor Female		
Elbow Bend with Spigot	VKC237	N/A
Male 90°		
Elbow Bend with Spigot	VKC236	N/A
Female 90°		
Fixed Elbow Bend	N/A	VKC5625
100mm Spigot		
Fixed Elbow Bend	N/A	VKC5645
125mm Spigot		
Rotating Elbow Bend	N/A	VKC5606
125mm Spigot		
Rotating Elbow Bend 150mm Spigot	N/A	VKC5626
T-Piece	VKC228	VKC5630
Airbrick Adaptor	VKC247	N/A
150mm Spigot		
Airbrick Grille Only	VKC704	N/A
Airbrick & Grille	VKC703	VKC5631

# **Easi Vent** Ducting & Accessories Round

Round pipes form the perfect duct and we would recommend that round ducting systems are used wherever possible. Easi Vent round ducting is highly recommended for fans and cooker hoods with high output. It is also most suitable for long runs as in whole house ventilation, passive stack ventilation and air conditioning.

	Easi Vent 100	Easi Vent 125	Easi Vent 150
Dimensions	100mm	125mm	150mm
Round Pipe 1m	N/A	VKC267	VKC670
Round Pipe 1.5m	VKC299	N/A	VKC671
Round Pipe 2m	N/A	VKC2692	N/A
Round Connector	EK28	VKC355	VKC365
Round Connector	VKC303	VKC353	VKC363
with Damper			
45° Elbow Bend	VKC301	VKC351	N/A
90° Elbow Bend	VKC300	VKC350	VKC360
Equal T Piece	VKC302	VKC352	VKC362

#### **Round Ducting Specifications:**



#### Easi Vent PVC P Flexible Ducting Specifications:

A light wire-reinforced white PVC ducting for domestic applications including cooker hoods and bathroom fans. Standard pitch is 35mm, standard lengths and diameters are listed below.

Code	Description	Box Quantity
P0596/082/26	82mm White PVC Ducting 15m	20
P0092/102/35	102mm White PVC Ducting 3m	72
P0180/102/35	102mm White PVC Ducting 6m	36
P1310/102/35	102mm White PVC Ducting 45m	1
P0092/133/35	133mm White PVC Ducting 3m	48
P0180/133/35	133mm White PVC Ducting 6m	24
P0440/133/35	133mm White PVC Ducting 15m	8
P0180/152/35	152mm White PVC Ducting 6m	18

#### **Flexible Aluminium Ducting Specifications:**

Wire reinforced aluminium ducting with polyester coating for strength. Manufactured to BS476 Parts 6 & 7, Class 0.

Code	Description	Box Quantity
A10M / 102	102mm Aluminium Ducting 10m	1
A10M / 152	152mm Aluminium Ducting 10m	1
A10M / 203	203mm Aluminium Ducting 10m	1

#### Flexible Insulated Aluminium Ducting Specifications:

Aluminium ducting with 25mm glass wool insulation to minimise condensation when the ducting travels through a cold area such as a roof space. Manufactured to BS476 Parts 6 & 7, Class 0.

Code	Description	<b>Box Quantity</b>
INSUL / 102 / 10	102mm Insulated Alum Ducting 10m	1
INSUL / 127 / 10	127mm Insulated Alum Ducting 10m	1
INSUL / 152 / 10	152mm Insulated Alum Ducting 10m	1

# **Easi Vent** Ducting & Accessories

#### Wall Grilles Specifications:

	Easi Vent Grilles 100mm	Easi Vent Grilles 125mm	Easi Vent Grilles 150mm	
Dimensions	4" 102mm	5" 125mm	6" 152mm	
Description				
Wall Outlet with Gravity	VKC243W	VKC270	VKC292W	-
Flaps and Round	VKC243B			
Spigot				
Round grille with	VKC256	N/A	N/A	
Flyscreen White only				
Wall Outlet with Louvred	VKC244W	VKC268	VKC275	
Grille Round Spigot				
Wall Outlet with Louvred	VKC244WF/S	N/A	VKC275 WF/S	
Grille and Flyscreen Round	VKC244BLF/S			
Spigot	VKC244BF/S			
Cowled Wall Outlet with	VKC245W	VKC289		
Damper Round Spigot				-

KEY: W= White; B= Brown; BL= Black; F/S= Fly Screen;



#### **Air Valves Specifications:**

	Air Extract/Supply Valves	
Code	Description	Box Quantity
EAV-K6	150mm Ceiling Air Valve Chrome	10
SS104	100mm Stainless Steel Ceiling Air Valve	5
VKC306F	100mm Ceiling Air Valve White PVC	25
VKC356F	125mm Ceiling Air Valve White PVC	10
VKC366F	150mm Ceiling Air Valve White PVC	16

#### **Condensation Trap Specifications:**

Condensation Trap			
Code	Description	Box Quantity	
VKC434	102mm Condensation Trap with Overflow	10	

#### **Clips Specifications:**

Clips		
Code	Description	Box Quantity
VKC262	55-170mm Hose Clip	100
VKC304	100mm Round Pipe Fixing Clip	100

#### **Reducers Specifications:**

	Reducers	
Code	Description	Box Quantity
VKC437	150mm-100mm Reducer	30
VKC619	150mm-125mm Reducer	30
VKC603	125mm-100mm Reducer	40
VKC51	100mm-80mm Reducer	180

#### **Duct Tape Specifications:**

Duct Tape		
Code	Description	Box Quantity
VKC273	PVC Duct Sealing Tape 50mm x 33mm	1

# Water Heaters and Boilers

Pacific Water Heaters	166
Installation information	170
Why Use ATC Unvented Water Heaters?	
Instantaneous Water Heater	172
Presto Eco Boil	174



### ATC **Pacific** Under Sink Water Heaters



#### **Key Features Include:**

- Includes pressure relief valve for safe and easy installation
- Energy efficient
- Available in 2 sizes: 5L & 10L
- Power indicator light
- External adjustable thermostat control
- Includes wall bracket
- Comes with protective anode rod for maximum tank life
- Quick recovery element

**Ideal for:** Offices, Canteens, Mobile Homes, Apartments and Workshops



This compact undersink water heater is the ideal solution for commercial applications and can supply a number of sinks, depending on hot water demand, without the need for special taps. A cost effective solution compared to traditional vented systems.

#### **Technical Details**

Product Code	W5-U	W10-U
Capacity (L / Gal)	5L / 1.1Gal	10L / 2.2Gal
Power Watts (W)	2000W	2000W
Voltage (V)	220-240V	220-240V
Frequency (Hz)	50 / 60 Hz	50 / 60Hz
Max Pressure (Bar)	8 Bar	8 Bar
Connections	1/2"	1/2"
Thermostat	External	External
Approvals	UKCA, CE, RoHs	UKCA, CE, RoHs
ERP Class	В	В
IP Rating	IPX4	IPX4

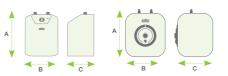
#### Dimensions

#### **W5-U**

Height A	285mm
Width <b>B</b>	240mm
Depth <b>C</b>	240mm
W10-U	
Height A	300mm
Width <b>B</b>	340mm
Depth <b>C</b>	330mm

#### **Expansion Vessels for Water Heaters**

Code	Description	Box Qty
KIT-A	2L Expansion Vessel with 1/2 " BSP for	1
	5L, 10L & 15L Water Heaters	



#### **Recommended Selection Guide**

- Capacity of Water Heater 5 litres
- 10 litres
- 15 litres

Number of Basins 1 - 2 2 - 3 3 - 4

#### Heat up time 5 Litres – 11 mins\*

10 Litres – 19 mins\* \*10° to 65°C

Note: These figures are for guidance only.







Residential







Commercial





Sports & Leisure

sure Education

Healthcare

### ATC **Pacific** Under Sink Water Heaters



#### **Key Features Include:**

- Includes pressure relief valve for safe and easy installation
- Energy efficient
- Power indicator light
- External adjustable thermostat control
- Includes wall bracket
- Comes with protective anode rod for maximum tank life
- Quick recovery element

**Ideal for:** Offices, Canteens, Mobile Homes, Apartments and Workshops



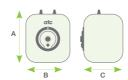
#### **Technical Details**

Product Code	W15-U
Capacity (L / Gal)	14L / 3 Gallons
Power Watts (W)	2500W
Voltage (V)	220-240V
Frequency (Hz)	50 / 60 Hz
Max Pressure (Bar)	8 Bar
Connections	1/2"
Thermostat	External
Approvals	UKCA, CE, RoHs
ERP Class	В
IP Rating	IPX4

#### **Dimensions**

#### W15-U

Height <b>A</b>	337mm
Width <b>B</b>	364mm
Depth <b>C</b>	354mm



#### **Expansion Vessels for Water Heaters**

Code	Description	Box Qty
KIT-A	2L Expansion Vessel with 1/2 " BSP for	1
	5L, 10L & 15L Water Heaters	

#### **Recommended Selection Guide**

Capacity of Water Heater	Number of Basins	Heat up time
5 litres	1 – 2	14 litres - 22 mins*
10 litres	2 – 3	*10° to 65°C
15 litres	3 – 4	

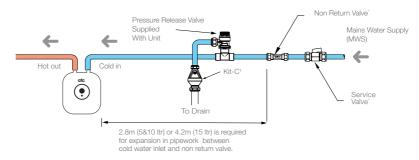
Note: These figures are for guidance only.



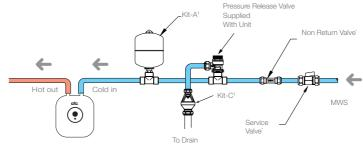
### **Installation Information**

Installation of commercial unvented water heaters and kit options

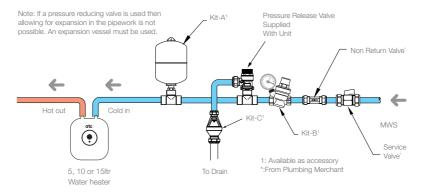
#### For Inlet water pressure up to 4.1 bar.



# For Inlet water pressure up to 4.1 bar where expansion in the mains is not possible.



#### For Inlet water pressure over 4.1 bar







# Why Use ATC Unvented Water Heaters?

#### **Energy Efficient**

- Fitted with Polyurethane Foam Insulation that reduces heat loss, which Reduces Energy consumption and ensures High Energy Efficiency
- External Thermostat Control with Economy setting for Energy Efficiency
- High performance 2KW square flange heating element which is more Durable and Efficient

#### **Tough and Durable**

- Unique Dry Porcelain Enamel Tank lining delivers at least twice the Corrosion Resistance of ordinary glass lining
- Fitted with a Premium Protective Magnesium Anode which equalises aggressive water action and provides Extra Protection against Corrosion

#### Safety

• Fitted with Thermostat and Limiting Device to protect against overheating

### ATC **Instanteneous** Water Heater



#### Key Features Include:

- Easy to install
- Energy efficient
- ON / OFF switch 3 heat options
- Wall mounted reinforced bracket with internal steel bar
- External casing made from strong ABS plastic
- Capillary thermostat
- No stored water avoiding legionella

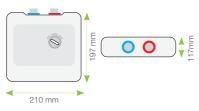


This compact instantaneous water heater provides instant hot water for the smallest of spaces. Only heats water when required, making it a very energy efficient option.

#### **Technical Details**

Product Code	INST5.7
Power	5.7kW (2.5+3.2)
Voltage	220 - 240 Vac
Frequency	50/60Hz
Min Water Flow Rate	2 l/m
Min Water Pressure	80 kPa
Max Water Pressure	0.6 Mpa
Water Connection	15mm dia (1/2" BSP)
IP Rating	IPX4
ERP Rating	В

#### **Dimensions**







\*\*\*











Commercial

Hospitality

Residential

Sports & Leisure

Education

Healthcare



Parts and Technical Support Only

atc

### ATC **Presto** Ecoboil Water Boiler



#### Key Features Include:

- Easy to install
- Energy saving of up to 75% when compared to other conventional means of boiling water
- Wall mounted no loose boiling water units on counter tops to prevent scalding
- Stainless steel finish easy to keep clean, bacteria free and hygienic
- Steam free no dangerous hot steam expelled from the unit
- Efficient filling method saves electricity & time by filling in stages



Wall mounted, instant boiling water dispenser, perfect for locations such as offices, schools, hospitals, and factories.

#### **Technical Details**

Product Code	PRESTO 5S	PRESTO 7.5S
Capacity (litres)	5	7.5
Initial draw-off (180ml cups)	30	45
Recovery per minute (180ml cups)	2	2
First hour delivery (180ml cups)	135	150
Time for 1st cup (min)	7	7
Heating element (kw)	2.0	2.0
Min. supply pressure (kPa)	20	20
Max. supply pressure (kPa)	1000	1000
Weight	8.5kg	8.7kg
Dimensions (WxHxD)	320 x 448 x 195	320 x 448 x 195











Commercial

Hospitality

Residential

Sports & Leisure

Education



Parts and Technical Support Only

### **Heating Design Service**

Bespoke Heating Design

178



### **Bespoke Heating Design**

At ATC we offer a comprehensive range of Heating Design Services, catering to everyone from contractors to specifiers to sector-specific clients. We strive to ensure that you're securing the best heating solutions for your new build or renovation. We have a breadth of experience working on projects across a variety of sectors including:



#### What's Involved

To provide an accurate heating design quotation, our team of experts will...

- Calculate the area & volume of each space
- Determine the amount of energy required to heat the area
- Confirm the type and amount of heaters that should be installed

Send your CAD drawing or sketch & dimensions to technical@atc.ie

#### **Review Criteria**

It's important to review certain criteria in order to get the most energy efficient and comfortable method of heating in place.

These include:

- Room dimensions
- Glazed areas
- Insultation levels
- Heat levels in adjacent areas

Our dedicated Heating Design Team provides a full heating design to determine the correct solution fo your building.



#### We cater to





Contractors

**Specifiers** 



**General Public** 



Sector-Specific

### **Brochure Range**

Explore our range of eBrochures available to view online or download!



Outdoor Heating



Education Buildings Solutions







Summary Brochure

### Visit atc.ie/brochures

# Next Day Delivery Across Ireland\*



### 353 (1) 467 8301 | sales@atc.ie | @atc.ie

\*For orders placed by 2.30pm

# Find your Local Sales Representative Visit **atc.ie/contact**





### Contact **sales@atc.ie** to find your local stockist

### **Spare Parts Listing**

Model Cub High Speed	Spare Part	Description
<b>.</b>	Z-2651-PCB	Cub High Speed PCB
	Z-2651-ELEMENT	Cub High Speed Element
	Z-2651-MOTOR	Cub High Speed Motor
	Z-2651-BRACKET	Cub High Speed Bracket
	Z-2651-SENSOR	Cub High Speed Sensor
	Z-2651M-BRUSHES	Cub High Speed Pair of Brushes
	Z-2651M-COVER	Cub High Speed Matt Stainless Steel cover
	Z-2651BL-COVER	Cub High Speed Black Stainless Steel cover
	Z-2651WH-COVER	Cub High Speed White Stainless Steel cover
	Z-2651-FILTER	Filter for Cub High Speed Hand Dryers
Cheetah		
	Z-2281-PCB2	Cheetah PCB inc Sensor
	Z-2281-ELEMENT	Cheetah Element
	Z-2281-MOTOR	Cheetah Motor
	Z-2281-BRUSHES	Pair of Brushes for Cheetah motor
	Z-2281M-COVER	Cheetah Cover Matt Brushed Steel
	Z-2281W-COVER	Cheetah Cover White
Tiger ECO		
	Z-3145-BRUSHES	Pair of Longlife Brushes for Tiger Eco Hand Dryer
	Z-3145-DUST	Dust Filter for Tiger ECO
	Z-3145-HEPA	HEPA Filter for Tiger ECO
	Z-3145-ELEMENT	Element for Tiger ECO Hand Dryer
	Z-3145M-COVER	Stainless steel cover for Tiger ECO
	Z-3145W-COVER	White cover for Tiger ECO
	Z-3145-MOTOR	Motor for Tiger ECO
	Z-3145-PCB	PCB for Tiger ECO complete with Sensor
Puma		
	Z-2000M-PCB	Puma PCB
	Z-2000M-ELEMENT	Puma Element
	Z-2000M-MOTOR	Puma Motor
	Z-2000M-BRUSHES	Pair of Puma Brushes
	Z-2000M-COVER	Puma Cover
	Z-2000M-FILTER	Puma Filter
Panther ECO		
	ATC-ZA01-COVER	White Cover for ZA01 Panther
	ATC-ZA05-COVER	Stainless steel Cover for ZA05 Panther and PANZA06
	ATC-ZA05-BRUSHES	Pair of Brushes
	ATC-ZA05-MOTOR	ATC High Speed Hand Dryer Motor ZA01 & ZA05 Panther
	VERSION 6 - PANTHER	PCB & SENSORS - ZA01 & ZA05 Panther

Model Long Life Panther Panza06	Spare Part	Description
	PANZA06-BRUSHES	Pair of brushes for PANZA06
	PANZA06-ELEMENT	Element - PANZA06 Panther
	PANZA06-PCB 2	PCB & Sensor - PANZA06 Panther
	FILTER-ASSEMBLY-PLASTIC	Panther Filter incl active carbon and 3M filter
	HEPA-PANTHER	Hepa Filter for Panther & Steel housing
Premblade15		
	PREM-PCB-MK1	Premblade15 PCB Board for Dryers
		made prior to April 2019
	PREM-PCB-MK2	Premblade15 PCB Board for Dryers
		made after August 2019
	PREM-BRUSH	Cleaning Brush for Premblade15
	PREM-START-BOARD	Start Board for Premblade15 Hand Dryer
	PREM-STOP-BOARD	Stop Board for Premblade15 Hand Dryer
	PREM-ELEMENT	Premblade15 Element
	PREM-MOTOR	Premblade15 Motor
	PREM-TOPCOVER	Top Cover for Premblade15
	PREM-FRONT-COVER	Front Cover for Premblade15
	HEPA-FILTER-BLADES	HEPA Filter for Premblade 15
	PREM-DUST-FILTER	Dust Filter for Premblade
	PREM-WATERTRAY	Water tray for Premblade
GS-Blade		
	GS-2006H-PCB-MARK1	PCB for ATC GS-Blade Mark 1
	GS-2006H-PCB-MARK3	PCB for ATC GS-Blade Mark 3
	GS-2006H-START-BOARD	Start Board for GS-Blade Hand Dryer
	GS-2006H-STOP-BOARD	Stop Board for GS-Blade Hand Dryer
	GS-2006H-ELEMENT	Element for GS-Blade Hand Dryer
	GS-2006H-MOTOR	Motor for ATC GS-Blade Hand Dryer
	GS-2006H-FRONT COVER-SLV	Front Cover for GS-Blade Hand Dryer
	GS-2006H-FILTER	Filter for ATC GS-Blade
	GS-2006H-WATERTRAY	Water Tray for ATC GS-Blade Dryer
	GS-2006H-EMI-FILTER	EMI Filter for ATC GS-Blade
	GS-2006H-PFC-FILTER	PFC Filter for ATC GS-Blade Dryer
	GS-2006H-BACK COVER	Back Cover for GS-Blade Hand Dryer
	GS-2006H-BRACKET	Bracket for GS-2006H

Model Eco-Blade	Spare Part	Description
	VERSION 4-ECOMO-22	Round ECO-Blade& Sensor Version 4
	VERSION 4-NEW-ECOMO-12	Square ECO-Blade PCB & Sensor Version 4
	HEPA-FILTER	ECO-Blade HEPA Filter
Water Heating		
	W5-GASKET	Element Gasket W5-U only
	W10-ANODE	Magnesium Anode W5-U & W10-U
	W10-GASKET	Element Gasket W10-U & W15U
	W15-ANODE	Magnesium Anode W15-U only
Presto Boilers		-
	FP-ELE-2-0	PRESTO 2KW ELEMENT
	FP-PCB	PRESTO PC BOARD
	FP-VALVKIT	PRESTO SOLENOID VALVE KIT
	FP-TAP-O/ASS	PRESTO TAP ASSEMBLY
	FP-PROBE-5	PRESTO LOW LEVEL PROBE 5LT
	FP-PROBE-7-5	PRESTO LOW LEVEL PROBE 7.5LT
	FP-PROBE-10	PRESTO LOW LEVEL PROBE 10LT
	FP-THERMIS	PRESTO THERMISTOR
Lifestyle Radiators		
	CASTORS	Pair of Castors for iLifestyle, Lifestyle & Varena
	LS-METAL-BRACKETS	Pair of Brackets for iLifestyle, Lifestyle & Varena
	LS-BRACKET-COVER	Plastic covers for Metal Brackets 1 set required
		per pair of brackets
	LS-LEFT-CASE	Lifestyle Left Plastic Casing
	LS-RIGHT-CASE	Lifestyle Right Case c/w Electronics
Lifestyle Connecte	d	
Radiators		
	CASTORS	Pair of Castors for iLifestyle, Lifestyle & Varena
	LS-METAL-BRACKETS	Pair of Brackets for iLifestyle, Lifestyle & Varena
	LS-BRACKET-COVER	Plastic covers for Metal Brackets 1 set required
		per pair of brackets
	WLS-LEFT-CASE	iLifestyle Left Plastic Casing - NO electronics
	WLS-RIGHT-CASE	iLifestyle Right Case c/w Electronics
Varena Radiators		
	CASTORS	Pair of Castors for iLifestyle, Lifestyle & Varena
	LS-METAL-BRACKETS	Pair of Brackets for iLifestyle, Lifestyle & Varena
	LS-BRACKET-COVER	Plastic covers for Metal Brackets 1 set required
		per pair of brackets
	C43022901	Varena Right casing c/w electronics

Model RF Sun Ray Radiators	Spare Part	Description
	E0500669	RF Complete End Panel With Electronics (For RF500-RF1500)
	E0500671	RF Complete End Panel With Electronics (For RF1800W)
	E0500626	WF Complete End Panel With Electronics (For WF500-WF1500)
	E0500627	WF Complete End Panel With Electronics (For WF1800W)
	RF-BRACKETS	Single bracket for RF Radiators - 2 req 350 to 1200, 3 req for 1500& 1800
	RF-FEET	Floor Mounting kit for RF Radiators
	RF-KIT	2 Plastic Wall Brackets, 1 Locking Bracket
	RF-SLIDING-BRACKET	RF Sliding Bracket
Original Sun Ray		
Radiators		
	CASTORS	Pair of Castors for Original Sunray & Sunray Plus
	LS-METAL-BRACKETS	Pair of Brackets for Original Sunray & Sunray Plus
	LS-BRACKET-COVER	Plastic covers for Metal Brackets 1 set required
		per pair of brackets
	SEND-COMPLETE	Analogue Control Panel for Sunray C/W Electronics
	SPEND-COMPLETE	Sunray Plus Right Plastic Casing Assembly C/W Electronics
Merida Radiators		
	MER500/750 BRACKET	MER500/750 Bracket
	MER1000 BRACKET	MER1000 Bracket
	MER1500 BRACKET	MER1500 Bracket
	MER2000 BRACKET	MER2000 Bracket
	MER-CONTROL	Merida Control Box complete
Almeria DPH Panel Heaters		
	DPH500/750 ECO BRACKET	DPH500/750 Eco Bracket
	DPH1000-ECO BRACKET	DPH1000 Eco Bracket
	DPH1500-ECO BRACKET	DPH1500 Eco Bracket
	DPH2000-ECO BRACKET	DPH2000 Eco Bracket
Alfresco Outdoor Heaters		
	ALH1800-BRACKET	Wall Bracket for ALH1800 ONLY
	002781	1800w Lamp for 767P, ALH1800 and ALH1800-P-Tri
	TRIPOD-ALFRESCO	Tripod for Alfresco
	TRIPOD-BRACKET	Bracket for Alfresco Tripod

Model Varma Outdoor Heaters	Spare Part	Description
	VARMALAMP2KW-IPX5	Halogen Lamp for all Varma IP X5 models
	VARMALAMP2KW	Halogen Lamp for Varma non IP models
Riveria Outdoor		
Heaters		
	RIV2KW-Lamp	Spare Lamp for all Riviera outdoor heaters
	RIV200-BRACKET	Bracket for RIV200
	RIV400-BRACKET	Bracket for RIV400/600
	RIV - Grille	Replacement Grille for RIV Heaters
Sienna Outdoor		
Heaters		
	SIE2.2KW-LAMP	Spare Lamp for Sienna 2.2KW
	SIE2.2KW-GRILLE	Replacement Grille for Sienna 2.2kw
		000097401
	SIE4KW-LAMP	Spare Lamp for Sienna 4KW
INFRA4400		
	INFRA4400-REMOTE	Replacement remote control for INFRA4400
Welcome Overdoor Heater		
	REMOTE CONTROL	ODH Remote Control
Towel Rails		
	TRC-BRACKET	Brackets for Chrome straight non RF Towel Rail
	TRW-BRACKET	Brackets for White straight non RF Towel Rail
	RFTRW-BRACKET	Brackets for White RF Towel Rail
Underfloor Heating		
	ETF199	Universal Floor Sensor for OJ & HS500
		underFloor Heating Thermostats
	REPAIRKIT	Repair Kit for Underfloor heating mats

#### Head Office & Showrooms: ATC House,

Broomhill Drive, Tallaght, Dublin 24 Ireland, D24 EF99

Tel: 353 (1) 467 8301 Fax: 353 (1) 452 0887 Email: sales@atc.ie

#### **Business Hours:**

Monday - Thursday: 8.30 - 17.00 Friday: 8.30 - 16.00

### atc.ie



QUALITY APPROVED COMPANY

Issue 8









atc